

Official Basketball Box Score - Final **Lift for Life Academy at Chillicothe**

03/13/24 Mzzou Arena, Columbia MO MSHSAA Show-Me Showdown - Class 4 Girls Semi 2

Officials: Brandon Harris, Robert Thiel, Paul Fitzwater

Game Time: 8:00 AM

Game Duration: 1:37

Lift for Life Academy - 85 Record: 27-3

| | NO Name FG 3P FT Rebounds Fouls TP AS TO ST Blocks +/- | | | | | | | | | | | | | | | | |
|------|---|-------|-------|-------|-------|----|-----|-----|----|-----|----|----|----|----|-----|-----|-----|
| | | | FG | 3P | FT | Re | bou | nds | Fo | uls | TD | ۸۵ | TΩ | СТ | Blo | cks | +/- |
| NO. | Name | Min | M-A | M-A | M-A | OR | DR | TOT | PF | FD | IF | Α3 | 10 | 31 | BS | BA | +/- |
| 1 | Amaya Manuel | 35:22 | 6-15 | 3-7 | 1-2 | 2 | 5 | 7 | 4 | 5 | 16 | 1 | 1 | 2 | 1 | 1 | 7 |
| 2 | Zha'Viara Harris | 36:00 | 10-20 | 3-10 | 9-12 | 1 | 0 | 1 | 3 | 6 | 32 | 4 | 5 | 3 | 1 | 0 | 8 |
| 3 | Diamond Polk | 29:14 | 7-16 | 3-8 | 2-4 | 2 | 2 | 4 | 4 | 3 | 19 | 2 | 1 | 4 | 1 | 1 | 5 |
| 4 | Cara Manuel | 12:35 | 2-6 | 1-3 | 0-0 | 0 | 0 | 0 | 2 | 0 | 5 | 0 | 0 | 1 | 0 | 0 | 5 |
| 13 | Paige Fowler | 25:42 | 1-2 | 0-0 | 1-2 | 2 | 5 | 7 | 4 | 2 | 3 | 2 | 2 | 2 | 1 | 0 | 4 |
| 21 | Alandyn Simmons | 21:13 | 3-8 | 0-0 | 0-0 | 5 | 3 | 8 | 0 | 1 | 6 | 2 | 1 | 1 | 0 | 1 | 10 |
| 24 | Rian Lenox | 11:30 | 0-4 | 0-0 | 4-6 | 5 | 2 | 7 | 1 | 3 | 4 | 0 | 0 | 2 | 0 | 0 | 6 |
| 23 | Saudia Brock | 05:55 | 0-0 | 0-0 | 0-0 | 1 | 1 | 2 | 4 | 0 | 0 | 0 | 1 | 0 | 0 | 0 | -1 |
| 5 | London Hawkins | 02:29 | 0-0 | 0-0 | 0-0 | 0 | 0 | 0 | 1 | 0 | 0 | 0 | 0 | 0 | 0 | 0 | -4 |
| Tea | m | | | • | | 3 | 1 | 4 | | | 0 | | 0 | , | | • | |
| Tota | als | | 29-71 | 10-28 | 17-26 | 21 | 19 | 40 | 23 | 20 | 85 | 11 | 11 | 15 | 4 | 3 | 8 |

Technical Fouls: NONE

| ; | Shootir | ng By P | eriod |
|-----------------|---------|---------|-------|
| 1 st | FG% | 6-14 | 42.9% |
| | 3PT% | 4-8 | 50.0% |
| | FT% | 3-4 | 75% |
| 2 nd | FG% | 7-16 | 43.8% |
| | 3PT% | 2-5 | 40.0% |
| | FT% | 3-4 | 75% |
| 3 rd | FG% | 7-18 | 38.9% |
| | 3PT% | 1-7 | 14.3% |
| | FT% | 1-2 | 50% |
| 4 th | FG% | 5-15 | 33.3% |
| | 3PT% | 2-6 | 33.3% |
| | FT% | 3-4 | 75% |
| ОТ | FG% | 4-8 | 50.0% |
| | 3PT% | 1-2 | 50.0% |
| | FT% | 7-12 | 58.3% |
| GM | FG% | 29-71 | 40.8% |
| | 3PT% | 10-28 | 35.7% |
| | FT% | 17-26 | 65.4% |

Dead Ball Rebounds: 5, 0

Chillicothe - 77 Record: 27-2

| | | | FG | 3P | FT | Re | bou | ınds | Fo | uls | TD | 46 | то | ст | Blo | cks | +/- |
|------|------------------|-------|-------|-----|-------|----|-----|------|----|-----|----|----|----|----|-----|-----|-----------------|
| NO. | Name | Min | M-A | M-A | M-A | OR | DR | TOT | PF | FD | IF | 2 | כ | วิ | BS | ВА | - /- |
| 0 | Kayanna Cranmer | 33:01 | 3-9 | 0-1 | 2-2 | 1 | 4 | 5 | 2 | 4 | 8 | 5 | 3 | 2 | 0 | 0 | -7 |
| 2 | Delanie Kieffer | 35:20 | 2-5 | 0-1 | 2-4 | 1 | 5 | 6 | 2 | 3 | 6 | 0 | 1 | 1 | 1 | 0 | -6 |
| 4 | Beetsma Lyla | 24:33 | 4-7 | 0-0 | 1-2 | 1 | 1 | 2 | 5 | 1 | 9 | 0 | 2 | 0 | 0 | 1 | 4 |
| 10 | Jolie Bonderer | 35:09 | 14-19 | 1-2 | 7-9 | 2 | 7 | 9 | 3 | 11 | 36 | 9 | 9 | 0 | 0 | 0 | -6 |
| 21 | Elizabeth Oliver | 21:55 | 5-11 | 1-1 | 3-3 | 0 | 3 | 3 | 5 | 3 | 14 | 0 | 2 | 1 | 1 | 2 | -6 |
| 11 | Lydia Bonderer | 24:02 | 2-3 | 0-0 | 0-0 | 2 | 3 | 5 | 1 | 1 | 4 | 0 | 1 | 0 | 1 | 1 | -7 |
| 22 | Dawson Baxter | 02:28 | 0-0 | 0-0 | 0-0 | 0 | 0 | 0 | 1 | 0 | 0 | 0 | 1 | 0 | 0 | 0 | -4 |
| 23 | Landry Marsh | 01:09 | 0-0 | 0-0 | 0-0 | 0 | 0 | 0 | 0 | 0 | 0 | 0 | 0 | 0 | 0 | 0 | 0 |
| 33 | Emerson Staton | 02:23 | 0-0 | 0-0 | 0-0 | 0 | 0 | 0 | 1 | 0 | 0 | 0 | 0 | 0 | 0 | 0 | -8 |
| Tean | n | | | | | 2 | 2 | 4 | | | 0 | | 1 | | | | |
| Tota | ls | | 30-54 | 2-5 | 15-20 | 9 | 25 | 34 | 20 | 23 | 77 | 14 | 20 | 4 | 3 | 4 | -8 |

Technical Fouls: NONE

| ; | Shootin | g By P | eriod |
|-----------------|---------|--------|--------|
| 1 st | FG% | 7-12 | 58.3% |
| | 3PT% | 0-0 | 0.0% |
| | FT% | 2-5 | 40% |
| 2 nd | FG% | 6-11 | 54.5% |
| | 3PT% | 1-3 | 33.3% |
| | FT% | 4-4 | 100% |
| 3rd | FG% | 8-15 | 53.3% |
| | 3PT% | 0-1 | 0.0% |
| | FT% | 5-7 | 71.4% |
| 4 th | FG% | 6-12 | 50.0% |
| | 3PT% | 1-1 | 100.0% |
| | FT% | 2-2 | 100% |
| ОТ | FG% | 3-4 | 75.0% |
| | 3PT% | 0-0 | 0.0% |
| | FT% | 2-2 | 100% |
| GM | FG% | 30-54 | 55.6% |
| | 3PT% | 2-5 | 40.0% |
| | FT% | 15-20 | 75.0% |

Dead Ball Rebounds: 1, 0

| | LIF | CHI | | | |
|------------------|--------------------------|--------------------------|--|--|--|
| Biggest lead | 9 (3 rd 5:43) | 4 (1 st 4:02) | | | |
| Best Scoring Run | 9 (1 st OT 1:27) | 6 (2 nd 5:17) | | | |
| Lead Changes | 18 | 3 | | | |
| Times Tied | 14 | | | | |
| Time with Lead | 20:36 | 07:39 | | | |

| Points from | LIF | CHI |
|---------------|-----|-----|
| Turnovers | 25 | 14 |
| Paint | 34 | 50 |
| Second Chance | 17 | 6 |
| Fast Breaks | 14 | 6 |
| Bench | 10 | 4 |

| Period by Period Scoring | | | | | | | | | | | |
|--------------------------|-----|-----|-----|-----|----|----|--|--|--|--|--|
| | 1st | 2nd | OT1 | TOT | | | | | | | |
| LIF | 19 | 19 | 16 | 15 | 16 | 85 | | | | | |
| СНІ | 16 | 17 | 21 | 15 | 8 | 77 | | | | | |



Official Basketball Play by Play - 1st Period Lift for Life Academy at Chillicothe 03/13/24 Mzzou Arena Columbia MO

03/13/24 Mzzou Arena, Columbia MO MSHSAA Show-Me Showdown - Class 4 Girls Semi 2 Game Time: 8:00 AM Game Duration: 1:37

Officials: Brandon Harris, Robert Thiel, Paul Fitzwater

Period 1

Period Starters:

 LIF
 1 Manuel A
 2 Harris Z
 3 Polk D
 4 Manuel C
 13 Fowler P

 CHI
 0 Cranmer K
 2 Kieffer D
 4 Lyla B
 10 Bonderer J
 21 Oliver E

| Game Time | LIF | Score | Diff | CHI |
|-----------|---|-------|------|---|
| 08:00 | 13 FOWLER P jumpball won | | | 4 LYLAB jumpball lost |
| 07:49 | 4 MANUEL C 3pt FG, jump shot made (3) | 3-0 | 3 | |
| 07:49 | 2 HARRIS Z assist (1) | | | |
| 07:28 | | 3-2 | 1 | 2 KIEFFER D 2pt FG in the paint, layup made (2) |
| 07:28 | | | | 10 BONDERER J assist (1) |
| 07:06 | 13 FOWLER P 2pt FG in the paint, layup missed | | | |
| 07:02 | | | | 0 CRANMER K defensive rebound (1) |
| 06:48 | 2 HARRIS Z foul personal (1 - 1) | | | 0 CRANMER K foul drawn (1) |
| 06:48 | | | | turnover sec 5 (1) |
| 06:36 | 1 MANUEL A foul drawn (1) | | | 4 LYLAB foul personal (1 - 1) |
| 06:35 | 3 POLK D 3pt FG from turnover, jump shot missed | | | |
| 06:31 | | | | 0 CRANMER K defensive rebound (2) |
| 06:22 | | 3-4 | -1 | 21 OLIVER E 2pt FG in the paint, layup made (2) |
| 06:22 | | | | 10 BONDERER J assist (2) |
| 06:04 | jump ball situation | | | |
| 06:04 | 13 FOWLER P turnover lost ball (1) | | | 0 CRANMER K steal (1) |
| 06:04 | 4 MANUEL C substitution out | | | |
| 06:04 | 21 SIMMONS Asubstitution in | | | |
| 05:55 | 13 FOWLER P foul shooting (1 - 2) | | | 4 LYLAB foul drawn (1) |
| 05:55 | | 3-5 | -2 | 4 LYLAB free throw 1 - 2 made (1) |
| 05:55 | | | | 4 LYLAB free throw 2 - 2 missed |
| 05:53 | 1 MANUEL A defensive rebound (1) | | | |
| 05:46 | 2 HARRIS Z turnover out of bounds (1) | | | |
| 05:27 | | | | 21 OLIVER E 2pt FG from turnover in the paint, layup misse |
| 05:24 | 3 POLK D defensive rebound (1) | | | |
| 05:17 | 3 POLK D turnover dribbling violation (1) | | | |
| 05:15 | | | | Timeout 30 Sec |
| 04:56 | | | | 4 LYLAB 2pt FG from turnover in the paint, layup missed |
| 04:52 | | | | 4 LYLAB offensive rebound (1) |
| 04:52 | | | | 4 LYLAB 2pt FG from turnover second chance in the paint, layup missed |
| 04:50 | 1 MANUEL A defensive rebound (2) | | | |
| 04:46 | 1 MANUEL A foul drawn (2) | | | 4 LYLAB foul personal (2 - 2) |
| 04:46 | | | | 4 LYLAB substitution out |
| 04:46 | | | | 11 BONDERER L substitution in |
| 04:44 | 3 POLK D 3pt FG, jump shot made (3) | 6-5 | 1 | |
| 04:44 | 13 FOWLER P assist (1) | | | |
| 04:35 | | 6-7 | -1 | 11 BONDERER L 2pt FG in the paint, layup made (2) |
| 04:35 | | | | 10 BONDERER Jassist (3) |
| 04:23 | 3 POLK D 3pt FG, jump shot blocked | | | |
| 04:23 | | | | 2 KIEFFER D block (1) |
| 04:16 | | | | 10 BONDERER J defensive rebound (1) |
| 04:02 | | 6-9 | -3 | 21 OLIVER E 2pt FG in the paint, layup made (4) |



Official Basketball Play by Play - 1st Period **Lift for Life Academy at Chillicothe** 03/13/24 Mzzou Arena, Columbia MO MSHSAA Show-Me Showdown - Class 4 Girls Semi 2

Game Time: 8:00 AM Game Duration: 1:37

| ~ | | | | Officials. Drandom lams, Nobelt mici, Fadimizwale |
|-----------|--|-------|------|---|
| Game Time | LIF | Score | Diff | CHI |
| 04:02 | 13 FOWLER P foul shooting (2 - 3) | | | 21 OLIVER E foul drawn (1) |
| 04:02 | | 6-10 | -4 | 21 OLIVER E free throw 1 - 1 made (5) |
| 04:02 | 13 FOWLER P substitution out | | | |
| 04:02 | 24 LENOX R substitution in | | | |
| 03:49 | 1 MANUEL A 3pt FG , jump shot made (3) | 9-10 | -1 | |
| 03:49 | 3 POLK D assist (1) | | | |
| 03:35 | | 9-12 | -3 | 10 BONDERER J 2pt FG outside the paint, turnaround jump shot made (2) |
| 03:25 | 1 MANUEL A foul drawn (3) | | | 0 CRANMER K foul personal (1 - 3) |
| 03:20 | 2 HARRIS Z 3pt FG, jump shot missed | | | |
| 03:16 | 24 LENOXR offensive rebound (1) | | | |
| 03:14 | 24 LENOX R 2pt FG second chance in the paint, layup missed | | | |
| 03:10 | 21 SIMMONS A offensive rebound (1) | | | |
| 03:09 | 1 MANUEL A 3pt FG second chance, jump shot made (6) | 12-12 | 0 | |
| 03:09 | 21 SIMMONS Aassist (1) | | | |
| 02:53 | 21 SIMMONS A steal (1) | | | 10 BONDERER J turnover bad pass (1) |
| 02:53 | 21 SIMMONS A turnover dribbling violation (1) | | | |
| 02:37 | | | | 21 OLIVER E 2pt FG from turnover in the paint, layup missed |
| 02:32 | | | | 10 BONDERER J offensive rebound (2) |
| 02:32 | | 12-14 | -2 | 10 BONDERER J 2pt FG from turnover second chance in the paint, layup made (4) |
| 02:17 | 1 MANUEL A2pt FG in the paint, layup blocked | | | |
| 02:17 | | | | 21 OLIVER E block (1) |
| 02:16 | 24 LENOXR offensive rebound (2) | | | |
| 02:16 | 24 LENOXR foul drawn (1) | | | 21 OLIVER E foul shooting (1 - 4) |
| 02:16 | 24 LENOXR free throw 1 - 2 missed | | | |
| 02:16 | offensive dead ball rebound (1) | | | |
| 02:16 | 24 LENOXR free throw 2 - 2 made (1) | 13-14 | -1 | |
| 02:04 | 3 POLK D steal (1) | | | 10 BONDERER J turnover bad pass (2) |
| 01:57 | 3 POLK D 2pt FG from turnover in the paint, layup made (5) | 15-14 | 1 | |
| 01:45 | | 15-16 | -1 | 2 KIEFFER D 2pt FG in the paint, layup made (4) |
| 01:29 | 21 SIMMONS A2pt FG in the paint, jump shot made (2) | 17-16 | 1 | |
| 01:16 | | | | 21 OLIVER E 2pt FG outside the paint, jump shot missed |
| 01:11 | 24 LENOXR defensive rebound (3) | | | |
| 01:07 | 1 MANUEL A2pt FG in the paint, layup missed | | | |
| 01:06 | | | | 10 BONDERER J defensive rebound (3) |
| 01:06 | 1 MANUEL A foul personal (1 - 4) | | | 10 BONDERER J foul drawn (1) |
| 00:51 | 24 LENOXR foul shooting (1 - 5) | | | 2 KIEFFER D foul drawn (1) |
| 00:51 | | | | 2 KIEFFER D free throw 1 - 2 missed |
| 00:51 | | | | offensive dead ball rebound (1) |
| 00:51 | | | | 10 BONDERER J substitution out |
| 00:51 | | | | 22 BAXTER D substitution in |
| 00:50 | | | | 2 KIEFFER D free throw 2 - 2 missed |
| 00:48 | 21 SIMMONS Adefensive rebound (2) | | | |
| 00:42 | 3 POLK D 3pt FG, jump shot missed | | | |
| 00:38 | | | | 21 OLIVER E defensive rebound (1) |
| 00:22 | jump ball situation | | | |
| 00:22 | 24 LENOX R steal (1) | | | 22 BAXTER D turnover lost ball (1) |
| 00:06 | 24 LENOX R foul drawn (2) | | | 11 BONDERER L foul personal (1 - 5) |



Official Basketball Play by Play - 1st Period **Lift for Life Academy at Chillicothe** 03/13/24 Mzzou Arena, Columbia MO MSHSAA Show-Me Showdown - Class 4 Girls Semi 2

Game Time: 8:00 AM Game Duration: 1:37

| Game Time | LIF | Score | Diff | CHI | | | | | | | |
|-----------|--------------------------------------|-------|------|-----|--|--|--|--|--|--|--|
| 00:06 | 24 LENOX R free throw 1 - 2 made (2) | 18-16 | 2 | | | | | | | | |
| 00:06 | 24 LENOX R free throw 2 - 2 made (3) | 19-16 | 3 | | | | | | | | |
| | END OF PERIOD | | | | | | | | | | |
| | LIF19-16 CHI | | | | | | | | | | |



Official Basketball Box Score - 1st Period **Lift for Life Academy at Chillicothe**

03/13/24 Mzzou Arena, Columbia MO MSHSAA Show-Me Showdown - Class 4 Girls Semi 2 Game Time: 8:00 AM Game Duration: 1:37

Officials: Brandon Harris, Robert Thiel, Paul Fitzwater

Lift for Life Academy - 19

| | | | FG | 3P | FT | Re | bou | ınds | Fo | uls | TD | AC | то | ст | Blo | cks | +/- |
|------|------------------|-------|------|-----|-----|----|-----|------|----|-----|----|----|----|----|-----|-----|------------|
| NO. | Name | Min | M-A | M-A | M-A | OR | DR | TOT | PF | FD | IF | 2 | 2 | วิ | BS | BA | -/- |
| 1 | Amaya Manuel | 08:00 | 2-4 | 2-2 | 0-0 | 0 | 2 | 2 | 1 | 3 | 6 | 0 | 0 | 0 | 0 | 1 | 3 |
| 2 | Zha'Viara Harris | 08:00 | 0-1 | 0-1 | 0-0 | 0 | 0 | 0 | 1 | 0 | 0 | 1 | 1 | 0 | 0 | 0 | 3 |
| 3 | Diamond Polk | 08:00 | 2-5 | 1-4 | 0-0 | 0 | 1 | 1 | 0 | 0 | 5 | 1 | 1 | 1 | 0 | 1 | 3 |
| 4 | Cara Manuel | 01:56 | 1-1 | 1-1 | 0-0 | 0 | 0 | 0 | 0 | 0 | 3 | 0 | 0 | 0 | 0 | 0 | -1 |
| 13 | Paige Fowler | 03:58 | 0-1 | 0-0 | 0-0 | 0 | 0 | 0 | 2 | 0 | 0 | 1 | 1 | 0 | 0 | 0 | -4 |
| 21 | Alandyn Simmons | 06:04 | 1-1 | 0-0 | 0-0 | 1 | 1 | 2 | 0 | 0 | 2 | 1 | 1 | 1 | 0 | 0 | 4 |
| 24 | Rian Lenox | 04:02 | 0-1 | 0-0 | 3-4 | 2 | 1 | 3 | 1 | 2 | 3 | 0 | 0 | 1 | 0 | 0 | 7 |
| Tear | n | | | | | 0 | 0 | 0 | | | 0 | | 0 | | | | |
| Tota | ls | | 6-14 | 4-8 | 3-4 | 3 | 5 | 8 | 5 | 5 | 19 | 4 | 4 | 3 | 0 | 2 | 3 |

| Shootin | Shooting By Period | | | | | | | | | | | |
|---------------------|--------------------------------|-------|--|--|--|--|--|--|--|--|--|--|
| 1 st FG% | 1 st FG% 6-14 42.9% | | | | | | | | | | | |
| 3PT% | 4-8 | 50.0% | | | | | | | | | | |
| FT% | 3-4 | 75% | | | | | | | | | | |
| GMFG% | 6-14 | 42.9% | | | | | | | | | | |
| 3PT% | 4-8 | 50.0% | | | | | | | | | | |
| FT% | 3-4 | 75.0% | | | | | | | | | | |

Dead Ball Rebounds: 1, 0

Technical Fouls: NONE

Chillicothe - 16

| | | | FG | 3P | FT | Re | bou | ınds | Fo | uls | TD | ۸C | то | ст | Blocks | | +/- |
|------|------------------|-------|------|-----|-----|----|-----|------|----|-----|----|----|----|----|--------|----|-----|
| NO. | Name | Min | M-A | M-A | M-A | OR | DR | TOT | PF | FD | IF | 43 | 10 | 31 | BS | BA | -/- |
| 0 | Kayanna Cranmer | 08:00 | 0-0 | 0-0 | 0-0 | 0 | 2 | 2 | 1 | 1 | 0 | 0 | 0 | 1 | 0 | 0 | -3 |
| 2 | Delanie Kieffer | 08:00 | 2-2 | 0-0 | 0-2 | 0 | 0 | 0 | 0 | 1 | 4 | 0 | 0 | 0 | 1 | 0 | -3 |
| 4 | Beetsma Lyla | 03:14 | 0-2 | 0-0 | 1-2 | 1 | 0 | 1 | 2 | 1 | 1 | 0 | 0 | 0 | 0 | 0 | 2 |
| 10 | Jolie Bonderer | 07:09 | 2-2 | 0-0 | 0-0 | 1 | 2 | 3 | 0 | 1 | 4 | 3 | 2 | 0 | 0 | 0 | -1 |
| 21 | Elizabeth Oliver | 08:00 | 2-5 | 0-0 | 1-1 | 0 | 1 | 1 | 1 | 1 | 5 | 0 | 0 | 0 | 1 | 0 | -3 |
| 11 | Lydia Bonderer | 04:46 | 1-1 | 0-0 | 0-0 | 0 | 0 | 0 | 1 | 0 | 2 | 0 | 0 | 0 | 0 | 0 | -5 |
| 22 | Dawson Baxter | 00:51 | 0-0 | 0-0 | 0-0 | 0 | 0 | 0 | 0 | 0 | 0 | 0 | 1 | 0 | 0 | 0 | -2 |
| Tean | n | | | | | 0 | 0 | 0 | | | 0 | | 1 | | | | |
| Tota | ls | | 7-12 | 0-0 | 2-5 | 2 | 5 | 7 | 5 | 5 | 16 | 3 | 4 | 1 | 2 | 0 | -3 |

| Shootin | Shooting By Period | | | | | | | | | | | |
|---------------------|--------------------|-------|--|--|--|--|--|--|--|--|--|--|
| 1 st FG% | 7-12 | 58.3% | | | | | | | | | | |
| 3PT% | 0-0 | 0.0% | | | | | | | | | | |
| FT% | 2-5 | 40% | | | | | | | | | | |
| GMFG% | 7-12 | 58.3% | | | | | | | | | | |
| 3PT% | 0-0 | 0.0% | | | | | | | | | | |
| FT% | 2-5 | 40.0% | | | | | | | | | | |

Dead Ball Rebounds: 1, 0

| | LIF | CHI | | | | | | |
|------------------|--------------------------|--------------------------|--|--|--|--|--|--|
| Biggest lead | 3 (1 st 7:49) | 4 (1 st 4:02) | | | | | | |
| Best Scoring Run | 4 (1 st 0:06) | 5 (1 st 5:55) | | | | | | |
| Lead Changes | 6 | | | | | | | |
| Times Tied | 1 | | | | | | | |
| Time with Lead | 03:17 | 03:55 | | | | | | |

| | _ | _ |
|---------------|-----|-----|
| Points from | LIF | CHI |
| Turnovers | 4 | 3 |
| Paint | 4 | 12 |
| Second Chance | 4 | 2 |
| Fast Breaks | 0 | 0 |
| Bench | 5 | 2 |

| Period by Period Scoring | | | | | | | | | | | | | |
|--------------------------|-----|-----|-----|-----|-----|-----|--|--|--|--|--|--|--|
| | 1st | 2nd | 3rd | 4th | OT1 | TOT | | | | | | | |
| LIF | 19 | 19 | 16 | 15 | 16 | 85 | | | | | | | |
| СНІ | 16 | 17 | 21 | 15 | 8 | 77 | | | | | | | |



Official Basketball Play by Play - 2nd Period **Lift for Life Academy at Chillicothe** 03/13/24 Mzzou Arena, Columbia MO MSHSAA Show-Me Showdown - Class 4 Girls Semi 2

Game Time: 8:00 AM Game Duration: 1:37

Officials: Brandon Harris, Robert Thiel, Paul Fitzwater

Period 2

Period Starters:

 LIF
 1 Manuel A
 2 Harris Z
 3 Polk D
 21 Simmons A
 24 Lenox R

 CHI
 2 Kieffer D
 4 Lyla B
 10 Bonderer J
 11 Bonderer L
 21 Oliver E

| Game Time | LIF | Score | Diff | CHI |
|-----------|---|-------|------|---|
| 08:00 | | | | 0 CRANMER K substitution out |
| 08:00 | | | | 22 BAXTER D substitution out |
| 08:00 | | | | 4 LYLAB substitution in |
| 08:00 | | | | 10 BONDERER J substitution in |
| 07:49 | | 19-18 | 1 | 21 OLIVER E 2pt FG in the paint, layup made (7) |
| 07:49 | | | | 10 BONDERER J assist (4) |
| 07:38 | 2 HARRIS Z turnover lost ball (2) | | | 2 KIEFFER D steal (1) |
| 07:29 | | 19-20 | -1 | 11 BONDERER L 2pt FG from turnover in the paint, layup made (4) |
| 07:29 | | | | 10 BONDERER Jassist (5) |
| 07:13 | 2 HARRIS Z 3pt FG, jump shot missed | | | |
| 07:07 | 24 LENOX R offensive rebound (4) | | | |
| 07:07 | 24 LENOXR 2pt FG second chance in the paint, layup missed | | | |
| 07:05 | 24 LENOX R offensive rebound (5) | | | |
| 07:05 | 24 LENOXR 2pt FG second chance in the paint, layup missed | | | |
| 07:03 | 1 MANUEL A offensive rebound (3) | | | |
| 07:03 | 1 MANUEL A2pt FG second chance in the paint, layup missed | | | |
| 07:00 | 1 MANUEL A offensive rebound (4) | | | |
| 07:00 | 1 MANUEL A2pt FG second chance in the paint, layup made (8) | 21-20 | 1 | |
| 06:43 | | | | 21 OLIVER E 2pt FG in the paint, layup missed |
| 06:40 | 21 SIMMONS A defensive rebound (3) | | | |
| 06:35 | 3 POLK D 2pt FG in the paint, layup made (7) | 23-20 | 3 | |
| 06:35 | 2 HARRIS Z assist (2) | | | |
| 06:19 | 3 POLK D foul shooting (1 - 1) | | | 10 BONDERER J foul drawn (2) |
| 06:19 | | 23-21 | 2 | 10 BONDERER J free throw 1 - 2 made (5) |
| 06:19 | 24 LENOXR substitution out | | | |
| 06:19 | 13 FOWLER P substitution in | | | |
| 06:19 | | | | 21 OLIVER E substitution out |
| 06:19 | | | | 0 CRANMER K substitution in |
| 06:19 | | 23-22 | 1 | 10 BONDERER J free throw 2 - 2 made (6) |
| 06:06 | 1 MANUEL A2pt FG in the paint, layup missed | | | |
| 06:06 | offensive rebound (14) | | | |
| 06:02 | 2 HARRIS Z turnover out of bounds (3) | | | |
| 06:02 | | | | 11 BONDERER L substitution out |
| 06:02 | | | | 21 OLIVER E substitution in |
| 05:46 | | 23-24 | -1 | 21 OLIVER E 2pt FG from turnover in the paint, layup made (9) |
| 05:30 | 3 POLK D foul drawn (1) | | | 21 OLIVER E foul personal (2 - 1) |
| 05:30 | 21 SIMMONS Asubstitution out | | | |
| 05:30 | 23 BROCK S substitution in | | | |
| 05:28 | 3 POLK D 3pt FG, jump shot missed | | | |



Official Basketball Play by Play - 2nd Period **Lift for Life Academy at Chillicothe**

Game Time: 8:00 AM Game Duration: 1:37

03/13/24 Mzzou Arena, Columbia MO MSHSAA Show-Me Showdown - Class 4 Girls Semi 2

| • | | | | Officials. Drandoff fairs, Nobelt files, Faur fizwat |
|-----------|--|-------|------|---|
| Game Time | LIF | Score | Diff | CHI |
| 05:26 | | | | 21 OLIVER E defensive rebound (2) |
| 05:26 | 23 BROCK S foul personal (1 - 2) | | | 10 BONDERER J foul drawn (3) |
| 05:17 | | 23-26 | -3 | 10 BONDERER J 2pt FG in the paint, layup made (8) |
| 05:04 | 2 HARRIS Z 3pt FG, jump shot missed | | | |
| 05:01 | | | | 2 KIEFFER D defensive rebound (1) |
| 04:55 | 3 POLK D substitution out | | | |
| 04:55 | 4 MANUEL C substitution in | | | |
| 04:41 | 4 MANUEL C steal (1) | | | 21 OLIVER E turnover lost ball (1) |
| 04:37 | 4 MANUEL C 2pt FG from turnover in the paint, layup missed | | | |
| 04:34 | | | | 0 CRANMER K defensive rebound (3) |
| 04:27 | jump ball situation | | | |
| 04:27 | 13 FOWLER P steal (1) | | | 0 CRANMER K turnover lost ball (1) |
| 04:16 | 2 HARRIS Z 3pt FG from turnover, jump shot made (3) | 26-26 | 0 | |
| 04:03 | 2 HARRIS Z steal (1) | | | 21 OLIVER E turnover lost ball (2) |
| 03:58 | 1 MANUEL A 2pt FG fast break from turnover in the paint, layup made (10) | 28-26 | 2 | |
| 03:49 | | | | 4 LYLAB substitution out |
| 03:49 | | | | 11 BONDERER L substitution in |
| 03:39 | 23 BROCK S foul shooting (2 - 3) | | | 21 OLIVER E foul drawn (2) |
| 03:39 | | 28-27 | 1 | 21 OLIVER E free throw 1 - 2 made (10) |
| 03:39 | | 28-28 | 0 | 21 OLIVER E free throw 2 - 2 made (11) |
| 03:28 | 4 MANUEL C 2pt FG outside the paint, jump shot missed | | | |
| 03:24 | | | | 2 KIEFFER D defensive rebound (2) |
| 03:15 | | | | 10 BONDERER J 2pt FG in the paint, turnaround jump shot missed |
| 03:13 | | | | offensive rebound (12) |
| 03:13 | 1 MANUEL Afoul personal (2 - 4) | | | 11 BONDERER L foul drawn (1) |
| 03:07 | | | | 0 CRANMER K 3pt FG second chance, jump shot missed |
| 03:02 | 23 BROCK S defensive rebound (1) | | | |
| 03:01 | 23 BROCK S foul offensive (3 - 5) | | | 21 OLIVER E foul drawn (3) |
| 03:01 | 23 BROCK S turnover offensive (1) | | | |
| 03:01 | 23 BROCK S substitution out | | | |
| 03:01 | 21 SIMMONS Asubstitution in | | | |
| 02:54 | | 28-31 | -3 | 21 OLIVER E 3pt FG from turnover, jump shot made (14) |
| 02:54 | | | | 0 CRANMER K assist (1) |
| 02:49 | Timeout 60 Sec | | | |
| 02:46 | 2 HARRIS Z 3pt FG, jump shot made (6) | 31-31 | 0 | |
| 02:36 | | | | 10 BONDERER J 2pt FG outside the paint, jump shot missed |
| 02:32 | | | | 10 BONDERER J offensive rebound (4) |
| 02:24 | 2 HARRIS Z steal (2) | | | 2 KIEFFER D turnover bad pass (1) |
| 02:20 | 2 HARRIS Z 2pt FG fast break from turnover in the paint, layup made (8) | 33-31 | 2 | |
| 02:06 | | 33-33 | 0 | 10 BONDERER J 2pt FG in the paint, turnaround jump shot made (10) |
| 01:48 | | | | 0 CRANMER K substitution out |
| 01:48 | | | | 4 LYLAB substitution in |
| 01:29 | 1 MANUEL A 2pt FG in the paint, layup made (12) | 35-33 | 2 | |
| 01:18 | | - | | 2 KIEFFER D substitution out |
| 01:18 | | | | 0 CRANMER K substitution in |
| 01:18 | | | | 4 LYLAB turnover lost ball (1) |



Official Basketball Play by Play - 2nd Period **Lift for Life Academy at Chillicothe** 03/13/24 Mzzou Arena, Columbia MO MSHSAA Show-Me Showdown - Class 4 Girls Semi 2

Game Time: 8:00 AM Game Duration: 1:37

| Game Time | LIF | Score | Diff | CHI |
|-----------|---|---------------|------|--|
| 01:07 | 2 HARRIS Z foul drawn (1) | | | 21 OLIVER E foul shooting (3 - 2) |
| 01:07 | 2 HARRIS Z free throw 1 - 2 made (9) | 36-33 | 3 | |
| 01:07 | | | | 21 OLIVER E substitution out |
| 01:07 | | | | 23 MARSH L substitution in |
| 01:07 | 2 HARRIS Z free throw 2 - 2 made (10) | 37-33 | 4 | |
| 00:44 | 1 MANUEL A steal (1) | | | 4 LYLAB turnover bad pass (2) |
| 00:38 | 1 MANUEL A foul offensive (3 - 6) | | | 10 BONDERER J foul drawn (4) |
| 00:38 | 1 MANUEL A turnover offensive (1) | | | |
| 00:38 | 1 MANUEL A substitution out | | | |
| 00:38 | 3 POLK D substitution in | | | |
| 00:38 | | | | 4 LYLAB substitution out |
| 00:38 | | | | 2 KIEFFER D substitution in |
| 00:23 | | | | 10 BONDERER J 3pt FG from turnover, jump shot missed |
| 00:19 | | | | 2 KIEFFER D offensive rebound (3) |
| 00:15 | 3 POLK D steal (2) | | | 10 BONDERER J turnover lost ball (3) |
| 00:10 | 3 POLK D foul drawn (2) | | | 2 KIEFFER D foul shooting (1 - 3) |
| 00:10 | 3 POLK D free throw fast break 1 - 2 made (8) | 38-33 | 5 | |
| 00:10 | | | | 23 MARSH L substitution out |
| 00:10 | | | | 4 LYLAB substitution in |
| 00:09 | 3 POLK D free throw fast break 2 - 2 missed | | | |
| 00:07 | | | | 11 BONDERER L defensive rebound (1) |
| 00:03 | 3 POLK D steal (3) | | | 10 BONDERER J turnover bad pass (4) |
| | | END OF PERIOD | | |
| | | LIF38-33 CHI | | |



Official Basketball Box Score - 2nd Period **Lift for Life Academy at Chillicothe**

03/13/24 Mzzou Arena, Columbia MO MSHSAA Show-Me Showdown - Class 4 Girls Semi 2 Game Time: 8:00 AM Game Duration: 1:37

Officials: Brandon Harris, Robert Thiel, Paul Fitzwater

Lift for Life Academy - 19

| | | | FG | 3P | FT | Re | bou | ınds | Fo | uls | TP | ۸C | то | CT. | Blo | cks | +/- |
|------|------------------|-------|------|-----|-----|----|-----|------|----|-----|----|----|----|-----|-----|-----|-----|
| NO. | Name | Min | M-A | M-A | M-A | OR | DR | TOT | PF | FD | IF | 2 | 10 | 5 | BS | BA | -/- |
| 1 | Amaya Manuel | 07:22 | 3-5 | 0-0 | 0-0 | 2 | 0 | 2 | 2 | 0 | 6 | 0 | 1 | 1 | 0 | 0 | 1 |
| 2 | Zha'Viara Harris | 08:00 | 3-5 | 2-4 | 2-2 | 0 | 0 | 0 | 0 | 1 | 10 | 1 | 2 | 2 | 0 | 0 | 2 |
| 3 | Diamond Polk | 03:43 | 1-2 | 0-1 | 1-2 | 0 | 0 | 0 | 1 | 2 | 3 | 0 | 0 | 2 | 0 | 0 | -5 |
| 4 | Cara Manuel | 04:55 | 0-2 | 0-0 | 0-0 | 0 | 0 | 0 | 0 | 0 | 0 | 0 | 0 | 1 | 0 | 0 | 8 |
| 13 | Paige Fowler | 06:19 | 0-0 | 0-0 | 0-0 | 0 | 0 | 0 | 0 | 0 | 0 | 0 | 0 | 1 | 0 | 0 | 3 |
| 24 | Rian Lenox | 01:41 | 0-2 | 0-0 | 0-0 | 2 | 0 | 2 | 0 | 0 | 0 | 0 | 0 | 0 | 0 | 0 | -1 |
| 23 | Saudia Brock | 02:29 | 0-0 | 0-0 | 0-0 | 0 | 1 | 1 | 3 | 0 | 0 | 0 | 1 | 0 | 0 | 0 | 1 |
| 21 | Alandyn Simmons | 05:31 | 0-0 | 0-0 | 0-0 | 0 | 1 | 1 | 0 | 0 | 0 | 0 | 0 | 0 | 0 | 0 | 1 |
| Tear | n | | | , | • | 1 | 0 | 1 | | • | 0 | | 0 | | • | • | |
| Tota | als | | 7-16 | 2-5 | 3-4 | 5 | 2 | 7 | 6 | 3 | 19 | 1 | 4 | 7 | 0 | 0 | 2 |

| Shooting By Period | | | | | | | | | | | |
|---------------------|------|-------|--|--|--|--|--|--|--|--|--|
| 2 nd FG% | 7-16 | 43.8% | | | | | | | | | |
| 3PT% | 2-5 | 40.0% | | | | | | | | | |
| FT% | 3-4 | 75% | | | | | | | | | |
| GMFG% | 7-16 | 43.8% | | | | | | | | | |
| 3PT% | 2-5 | 40.0% | | | | | | | | | |
| FT% | 3-4 | 75.0% | | | | | | | | | |

Dead Ball Rebounds: 0, 0

Technical Fouls: NONE

Chillicothe - 17

| | | | FG | 3P | FT | Re | bou | nds | Fo | Fouls | | ۸C | то | СТ | Blo | cks | +/- |
|------|------------------|-------|------|-----|-----|----|-----|-----|----|-------|----|----|----|----|-----|-----|-----------------|
| NO. | Name | Min | M-A | M-A | M-A | OR | DR | TOT | PF | FD | TP | AS | 10 | 31 | BS | BA | - /- |
| 0 | Kayanna Cranmer | 05:49 | 0-1 | 0-1 | 0-0 | 0 | 1 | 1 | 0 | 0 | 0 | 1 | 1 | 0 | 0 | 0 | -1 |
| 2 | Delanie Kieffer | 07:20 | 0-0 | 0-0 | 0-0 | 1 | 2 | 3 | 1 | 0 | 0 | 0 | 1 | 1 | 0 | 0 | 0 |
| 4 | Beetsma Lyla | 05:31 | 0-0 | 0-0 | 0-0 | 0 | 0 | 0 | 0 | 0 | 0 | 0 | 2 | 0 | 0 | 0 | -3 |
| 10 | Jolie Bonderer | 08:00 | 2-5 | 0-1 | 2-2 | 1 | 0 | 1 | 0 | 3 | 6 | 2 | 2 | 0 | 0 | 0 | -2 |
| 21 | Elizabeth Oliver | 06:36 | 3-4 | 1-1 | 2-2 | 0 | 1 | 1 | 2 | 2 | 9 | 0 | 2 | 0 | 0 | 0 | -1 |
| 22 | Dawson Baxter | 00:00 | 0-0 | 0-0 | 0-0 | 0 | 0 | 0 | 0 | 0 | 0 | 0 | 0 | 0 | 0 | 0 | 0 |
| 11 | Lydia Bonderer | 05:47 | 1-1 | 0-0 | 0-0 | 0 | 1 | 1 | 0 | 1 | 2 | 0 | 0 | 0 | 0 | 0 | -1 |
| 23 | Landry Marsh | 00:57 | 0-0 | 0-0 | 0-0 | 0 | 0 | 0 | 0 | 0 | 0 | 0 | 0 | 0 | 0 | 0 | -2 |
| Tear | n | | | | | 1 | 0 | 1 | | | 0 | | 0 | | | | |
| Tota | ıls | | 6-11 | 1-3 | 4-4 | 3 | 5 | 8 | 3 | 6 | 17 | 3 | 8 | 1 | 0 | 0 | -2 |

| Shooting By Period | | | | | | | | | | | | |
|---------------------|------|--------|--|--|--|--|--|--|--|--|--|--|
| 2 nd FG% | 6-11 | 54.5% | | | | | | | | | | |
| 3PT% | 1-3 | 33.3% | | | | | | | | | | |
| FT% | 4-4 | 100% | | | | | | | | | | |
| GMFG% | 6-11 | 54.5% | | | | | | | | | | |
| 3PT% | 1-3 | 33.3% | | | | | | | | | | |
| FT% | 4-4 | 100.0% | | | | | | | | | | |

Dead Ball Rebounds: 0, 0

| Tachnica | I Fouls: NONE |
|----------|---------------|
| 10000000 | |

| | LIF | CHI |
|-------------------------|--------------------------|--------------------------|
| Biggest lead | 5 (2 nd 0:10) | 3 (2 nd 5:17) |
| Best Scoring Run | 5 (2 nd 3:58) | 6 (2 nd 5:17) |
| Lead Changes | (| 5 |
| Times Tied | 4 | 4 |
| Time with Lead | 03:36 | 02:07 |

| _ | _ | |
|---------------|-----|-----|
| Points from | LIF | CHI |
| Turnovers | 10 | 7 |
| Paint | 10 | 10 |
| Second Chance | 2 | 0 |
| Fast Breaks | 5 | 0 |
| Bench | 0 | 2 |

| | Period by Period Scoring | | | | | | | | | | |
|-----|--------------------------|-----|-----|-----|-----|-----|--|--|--|--|--|
| | 1st | 2nd | 3rd | 4th | OT1 | TOT | | | | | |
| LIF | 19 | 19 | 16 | 15 | 16 | 85 | | | | | |
| СНІ | 16 | 17 | 21 | 15 | 8 | 77 | | | | | |



Official Basketball Box Score - First Half **Lift for Life Academy at Chillicothe**

03/13/24 Mzzou Arena, Columbia MO MSHSAA Show-Me Showdown - Class 4 Girls Semi 2 Game Time: 8:00 AM Game Duration: 1:37

Officials: Brandon Harris, Robert Thiel, Paul Fitzwater

Lift for Life Academy - 38

| | | | FG | 3P | FT | Re | bou | ınds | Fo | uls | TP | 70 | то | CT. | Blo | cks | +/- |
|------|------------------|-------|-------|------|-----|----|-----|------|----|-----|----|----|----|-----|-----|-----|------------|
| NO. | Name | Min | M-A | M-A | M-A | OR | DR | TOT | PF | FD | IF | 2 | 2 | 5 | BS | BA | +/- |
| 1 | Amaya Manuel | 15:22 | 5-9 | 2-2 | 0-0 | 2 | 2 | 4 | 3 | 3 | 12 | 0 | 1 | 1 | 0 | 1 | 4 |
| 2 | Zha'Viara Harris | 16:00 | 3-6 | 2-5 | 2-2 | 0 | 0 | 0 | 1 | 1 | 10 | 2 | 3 | 2 | 0 | 0 | 5 |
| 3 | Diamond Polk | 11:43 | 3-7 | 1-5 | 1-2 | 0 | 1 | 1 | 1 | 2 | 8 | 1 | 1 | 3 | 0 | 1 | -2 |
| 4 | Cara Manuel | 06:51 | 1-3 | 1-1 | 0-0 | 0 | 0 | 0 | 0 | 0 | 3 | 0 | 0 | 1 | 0 | 0 | 7 |
| 13 | Paige Fowler | 10:17 | 0-1 | 0-0 | 0-0 | 0 | 0 | 0 | 2 | 0 | 0 | 1 | 1 | 1 | 0 | 0 | -1 |
| 21 | Alandyn Simmons | 11:35 | 1-1 | 0-0 | 0-0 | 1 | 2 | 3 | 0 | 0 | 2 | 1 | 1 | 1 | 0 | 0 | 5 |
| 24 | Rian Lenox | 05:43 | 0-3 | 0-0 | 3-4 | 4 | 1 | 5 | 1 | 2 | 3 | 0 | 0 | 1 | 0 | 0 | 6 |
| 23 | Saudia Brock | 02:29 | 0-0 | 0-0 | 0-0 | 0 | 1 | 1 | 3 | 0 | 0 | 0 | 1 | 0 | 0 | 0 | 1 |
| Tear | n | | | | | 1 | 0 | 1 | | | 0 | | 0 | | | | |
| Tota | als | | 13-30 | 6-13 | 6-8 | 8 | 7 | 15 | 11 | 8 | 38 | 5 | 8 | 10 | 0 | 2 | 5 |

| Shootin | Shooting By Period | | | | | | | | | |
|---------------------|--------------------|-------|--|--|--|--|--|--|--|--|
| 1 st FG% | 6-14 | 42.9% | | | | | | | | |
| 3PT% | 4-8 | 50.0% | | | | | | | | |
| FT% | 3-4 | 75% | | | | | | | | |
| 2 nd FG% | 7-16 | 43.8% | | | | | | | | |
| 3PT% | 2-5 | 40.0% | | | | | | | | |
| FT% | 3-4 | 75% | | | | | | | | |
| GMFG% | 13-30 | 43.3% | | | | | | | | |
| 3PT% | 6-13 | 46.2% | | | | | | | | |
| FT% | 6-8 | 75.0% | | | | | | | | |

Dead Ball Rebounds: 1, 0

Technical Fouls: NONE

Chillicothe - 33

| | | | FG | 3P | FT | Re | bou | nds | Fo | uls | TD | ۸۵ | то | ст | Blo | cks | +/- |
|------|------------------|-------|-------|-----|-----|----|-----|-----|----|-----|----|----|----|----|-----|-----|-----------------|
| NO. | Name | Min | M-A | M-A | M-A | OR | DR | TOT | PF | FD | IF | 2 | 10 | วิ | BS | BA | - /- |
| 0 | Kayanna Cranmer | 13:49 | 0-1 | 0-1 | 0-0 | 0 | 3 | 3 | 1 | 1 | 0 | 1 | 1 | 1 | 0 | 0 | -4 |
| 2 | Delanie Kieffer | 15:20 | 2-2 | 0-0 | 0-2 | 1 | 2 | 3 | 1 | 1 | 4 | 0 | 1 | 1 | 1 | 0 | -3 |
| 4 | Beetsma Lyla | 08:45 | 0-2 | 0-0 | 1-2 | 1 | 0 | 1 | 2 | 1 | 1 | 0 | 2 | 0 | 0 | 0 | -1 |
| 10 | Jolie Bonderer | 15:09 | 4-7 | 0-1 | 2-2 | 2 | 2 | 4 | 0 | 4 | 10 | 5 | 4 | 0 | 0 | 0 | -3 |
| 21 | Elizabeth Oliver | 14:36 | 5-9 | 1-1 | 3-3 | 0 | 2 | 2 | 3 | 3 | 14 | 0 | 2 | 0 | 1 | 0 | -4 |
| 11 | Lydia Bonderer | 10:33 | 2-2 | 0-0 | 0-0 | 0 | 1 | 1 | 1 | 1 | 4 | 0 | 0 | 0 | 0 | 0 | -6 |
| 22 | Dawson Baxter | 00:51 | 0-0 | 0-0 | 0-0 | 0 | 0 | 0 | 0 | 0 | 0 | 0 | 1 | 0 | 0 | 0 | -2 |
| 23 | Landry Marsh | 00:57 | 0-0 | 0-0 | 0-0 | 0 | 0 | 0 | 0 | 0 | 0 | 0 | 0 | 0 | 0 | 0 | -2 |
| Tear | n | | | | | 1 | 0 | 1 | | | 0 | | 1 | | | | |
| Tota | ls | · | 13-23 | 1-3 | 6-9 | 5 | 10 | 15 | 8 | 11 | 33 | 6 | 12 | 2 | 2 | 0 | -5 |

| Shooting By Period | | | | | | | | | |
|--------------------|-------|-------|--|--|--|--|--|--|--|
| st FG% | 7-12 | 58.3% | | | | | | | |
| 3PT% | 0-0 | 0.0% | | | | | | | |
| FT% | 2-5 | 40% | | | | | | | |
| nd FG% | 6-11 | 54.5% | | | | | | | |
| 3PT% | 1-3 | 33.3% | | | | | | | |
| FT% | 4-4 | 100% | | | | | | | |
| SMFG% | 13-23 | 56.5% | | | | | | | |
| 3PT% | 1-3 | 33.3% | | | | | | | |
| FT% | 6-9 | 66.7% | | | | | | | |

Dead Ball Rebounds: 1, 0

| | LIF | CHI |
|-------------------------|--------------------------|--------------------------|
| Biggest lead | 5 (2 nd 0:10) | 4 (1 st 4:02) |
| Best Scoring Run | 5 (2 nd 3:58) | 6 (2 nd 5:17) |
| Lead Changes | 1 | 2 |
| Times Tied | | 5 |
| Time with Lead | 07:04 | 06:02 |
| | | |

| _ | _ | |
|---------------|-----|-----|
| Points from | LIF | CHI |
| Turnovers | 14 | 10 |
| Paint | 14 | 22 |
| Second Chance | 6 | 2 |
| Fast Breaks | 5 | 0 |
| Bench | 5 | 1 |

| Period by Period Scoring | | | | | | | | | |
|--------------------------|-----|-----|-----|-----|-----|-----|--|--|--|
| | 1st | 2nd | 3rd | 4th | OT1 | TOT | | | |
| LIF | 19 | 19 | 16 | 15 | 16 | 85 | | | |
| СНІ | 16 | 17 | 21 | 15 | 8 | 77 | | | |



Official Basketball Play by Play - 3rd Period **Lift for Life Academy at Chillicothe**

03/13/24 Mzzou Arena, Columbia MO MSHSAA Show-Me Showdown - Class 4 Girls Semi 2

Game Time: 8:00 AM Game Duration: 1:37

Officials: Brandon Harris, Robert Thiel, Paul Fitzwater

Period 3

Period Starters:

LIF 1 Manuel A 2 Harris Z 3 Polk D 4 Manuel C 13 Fowler P CHI 0 Cranmer K 2 Kieffer D 4 Lyla B 10 Bonderer J 21 Oliver E

| CHI | 0 Cranmer K 2 Kieffer D | 4 L | yla B | 10 Bonderer J 21 Oliver E |
|-----------|---|-------|-------|--|
| Game Time | LIF | Score | Diff | СН |
| 08:00 | 21 SIMMONS A substitution out | | | |
| 08:00 | 1 MANUEL A substitution in | | | |
| 08:00 | | | | 11 BONDERER L substitution out |
| 08:00 | | | | 21 OLIVER E substitution in |
| 07:49 | | 38-35 | 3 | 10 BONDERER J 2pt FG outside the paint, jump shot made (12) |
| 07:30 | 4 MANUEL C 2pt FG outside the paint, jump shot made (5) | 40-35 | 5 | |
| 07:11 | | | | 21 OLIVER E 2pt FG in the paint, jump shot blocked |
| 07:11 | 3 POLK D block (1) | | | |
| 07:11 | 3 POLK D defensive rebound (2) | | | |
| 07:11 | jump ball situation | | | |
| 06:49 | 3 POLK D 2pt FG outside the paint, jump shot made (10) | 42-35 | 7 | |
| 06:49 | 2 HARRIS Z assist (3) | | | |
| 06:33 | | | | 4 LYLAB 2pt FG in the paint, jump shot blocked |
| 06:33 | 2 HARRIS Z block (1) | | | |
| 06:33 | defensive rebound (17) | | | |
| 06:14 | 2 HARRIS Z turnover lost ball (4) | | | 21 OLIVER E steal (1) |
| 06:03 | | | | 0 CRANMER K 2pt FG from turnover outside the paint, jump shot missed |
| 05:59 | 13 FOWLER P defensive rebound (1) | | | |
| 05:58 | 13 FOWLER P foul drawn (1) | | | 21 OLIVER E foul personal (4 - 1) |
| 05:51 | | | | 21 OLIVER E substitution out |
| 05:51 | | | | 11 BONDERER L substitution in |
| 05:43 | 2 HARRIS Z 2pt FG in the paint, layup made (12) | 44-35 | 9 | |
| 05:42 | | | | Timeout 60 Sec |
| 05:35 | | 44-37 | 7 | 10 BONDERER J 2pt FG in the paint, layup made (14) |
| 05:35 | 3 POLK D foul shooting (2 - 1) | | | 10 BONDERER J foul drawn (5) |
| 05:34 | | | | 10 BONDERER J free throw 1 - 1 missed |
| 05:32 | 13 FOWLER P defensive rebound (2) | | | |
| 05:25 | 4 MANUEL C 3pt FG, jump shot missed | | | |
| 05:22 | | | | defensive rebound (16) |
| 05:09 | | 44-39 | 5 | 4 LYLAB 2pt FG in the paint, jump shot made (3) |
| 05:09 | | | | 0 CRANMER K assist (2) |
| 05:01 | 3 POLK D 3pt FG, jump shot missed | | | |
| 04:58 | | | | 2 KIEFFER D defensive rebound (4) |
| 04:50 | | 44-41 | 3 | 10 BONDERER J 2pt FG in the paint, jump shot made (16) |
| 04:32 | 2 HARRIS Z 2pt FG in the paint, layup made (14) | 46-41 | 5 | |
| 04:18 | | 46-43 | 3 | 4 LYLAB 2pt FG in the paint, layup made (5) |
| 04:18 | | | | 10 BONDERER Jassist (6) |
| 03:55 | 2 HARRIS Z 3pt FG, jump shot made (17) | 49-43 | 6 | |
| 03:55 | 3 POLK D assist (2) | | | |
| 03:43 | | 49-45 | 4 | 10 BONDERER J 2pt FG in the paint, layup made (18) |
| 03:35 | 2 HARRIS Z 3pt FG, jump shot missed | | | |
| 03:30 | 3 POLK D offensive rebound (3) | | | |



Official Basketball Play by Play - 3rd Period **Lift for Life Academy at Chillicothe** 03/13/24 Mzzou Arena, Columbia MO MSHSAA Show-Me Showdown - Class 4 Girls Semi 2

Game Time: 8:00 AM Game Duration: 1:37

| Game Time | LIF | Score | Diff | CHI |
|-----------|--|----------|------|--|
| 03:30 | 3 POLK D 2pt FG second chance in the paint, layup missed | | | |
| 03:29 | | | | 2 KIEFFER D defensive rebound (5) |
| 03:26 | 4 MANUEL C foul personal (1 - 2) | | | 10 BONDERER J foul drawn (6) |
| 03:26 | 3 POLK D substitution out | | | |
| 03:26 | 5 HAWKINS L substitution in | | | |
| 03:14 | 4 MANUEL C foul shooting (2 - 3) | | | 10 BONDERER J foul drawn (7) |
| 03:14 | | 49-46 | 3 | 10 BONDERER J free throw 1 - 2 made (19) |
| 03:13 | | | | 10 BONDERER J free throw 2 - 2 missed |
| 03:11 | 13 FOWLER P defensive rebound (3) | | | |
| 02:56 | 4 MANUEL C 3pt FG, jump shot missed | | | |
| 02:53 | | | | 0 CRANMER K defensive rebound (4) |
| 02:53 | 2 HARRIS Z foul personal (2 - 4) | | | 0 CRANMER K foul drawn (2) |
| 02:40 | | | | 2 KIEFFER D 2pt FG in the paint, layup missed |
| 02:38 | | | | 0 CRANMER K offensive rebound (5) |
| 02:38 | | | | 0 CRANMER K 2pt FG second chance in the paint, layup missed |
| 02:38 | | | | 11 BONDERER L offensive rebound (2) |
| 02:38 | jump ball situation | | | |
| 02:38 | | 49-48 | 1 | 10 BONDERER J 2pt FG second chance in the paint, jump shot made (21) |
| 02:38 | | | | 0 CRANMER K assist (3) |
| 02:28 | 2 HARRIS Z 2pt FG in the paint, layup made (19) | 51-48 | 3 | |
| 02:16 | 13 FOWLER P substitution out | | | |
| 02:16 | 21 SIMMONS A substitution in | | | |
| 02:16 | 4 MANUEL C substitution out | | | |
| 02:16 | 13 FOWLER P substitution in | | | |
| 02:09 | 13 FOWLER P foul personal (3 - 5) | | | 2 KIEFFER D foul drawn (2) |
| 02:09 | 13 FOWLER P substitution out | | | |
| 02:09 | 24 LENOXR substitution in | | | |
| 02:09 | | 51-49 | 2 | 2 KIEFFER D free throw 1 - 2 made (5) |
| 02:09 | | 51-50 | 1 | 2 KIEFFER D free throw 2 - 2 made (6) |
| 01:59 | 1 MANUEL Afoul drawn (4) | | | 10 BONDERER J foul personal (1 - 2) |
| 01:56 | 21 SIMMONS A2pt FG in the paint, layup missed | | | |
| 01:55 | offensive rebound (22) | | | |
| 01:40 | 1 MANUEL A2pt FG second chance outside the paint, jump shot missed | | | |
| 01:37 | | | | 11 BONDERER L defensive rebound (3) |
| 01:31 | 5 HAWKINS L foul personal (1 - 6) | | | 10 BONDERER J foul drawn (8) |
| 01:31 | | 51-51 | 0 | 10 BONDERER J free throw 1 - 2 made (22) |
| 01:31 | | 51-52 | -1 | 10 BONDERER J free throw 2 - 2 made (23) |
| 01:15 | 2 HARRIS Z 3pt FG, jump shot missed | | | |
| 01:12 | | | | 10 BONDERER J defensive rebound (5) |
| 01:07 | 24 LENOXR steal (2) | | | 10 BONDERER J turnover bad pass (5) |
| 00:57 | 2 HARRIS Z 2pt FG from turnover in the paint, layup missed | | | |
| 00:56 | 24 LENOXR offensive rebound (6) | | | |
| 00:56 | 24 LENOXR foul drawn (3) | | | 4 LYLAB foul shooting (3 - 3) |
| 00:56 | 24 LENOXR free throw 1 - 2 missed | | | |
| 00:56 | offensive dead ball rebound (2) | | | |
| 00:56 | 24 LENOXR free throw 2 - 2 made (4) | 52-52 | 0 | |
| 00:56 | 5 HAWKINS L substitution out | | | |



Official Basketball PlaybyPlay-3rd Period **Lift for Life Academy at Chillicothe**

03/13/24 Mzzou Arena, Columbia MO MSHSAA Show-Me Showdown - Class 4 Girls Semi 2

Officials: Brandon Harris, Robert Thiel, Paul Fitzwater

Game Time: 8:00 AM

Game Duration: 1:37

Game Time LIF Score Diff 00:56 3 POLK D substitution in 00:47 0 CRANMER K 2pt FG in the paint, layup missed 00:43 1 MANUEL A defensive rebound (5) 00:37 1 MANUEL A3pt FG, jump shot missed 00:34 4 LYLAB defensive rebound (2) 00:26 2 KIEFFER D 3pt FG, jump shot missed 11 BONDERER L offensive rebound (4) 00:21 0 CRANMER K 2pt FG second chance in the paint, jump 00:18 52-54 -2 shot made (2) 00:18 10 BONDERER Jassist (7) 00:00 2 HARRIS Z 2pt FG in the paint, layup missed 00:00 2 HARRIS Z offensive rebound (1) 2 HARRIS Z 2pt FG second chance in the paint, layup made 00:00 0 54-54 **END OF PERIOD**

LIF 54-54 CHI



Official Basketball Box Score - 3rd Period Lift for Life Academy at Chillicothe

03/13/24 Mizzou Arena, Columbia MO MSHSAA Show-Me Showdown - Class 4 Girls Semi 2 Game Time: 8:00 AM Game Duration: 1:37

Officials: Brandon Harris, Robert Thiel, Paul Fitzwater

Lift for Life Academy - 16

| | | | FG | 3P | FT | Re | bou | ınds | Fo | uls | TP | ۸C | то | СТ | Blo | cks | 1 |
|------|------------------|-------|------|-----|-----|----|-----|------|----|-----|----|----|----|----|-----|-----|-----|
| NO. | Name | Min | M-A | M-A | M-A | OR | DR | TOT | PF | FD | IF | AS | 10 | 31 | BS | BA | +/- |
| 1 | Amaya Manuel | 08:00 | 0-2 | 0-1 | 0-0 | 0 | 1 | 1 | 0 | 1 | 0 | 0 | 0 | 0 | 0 | 0 | -5 |
| 2 | Zha'Viara Harris | 08:00 | 5-9 | 1-3 | 0-0 | 1 | 0 | 1 | 1 | 0 | 11 | 1 | 1 | 0 | 1 | 0 | -5 |
| 3 | Diamond Polk | 05:31 | 1-3 | 0-1 | 0-0 | 1 | 1 | 2 | 1 | 0 | 2 | 1 | 0 | 0 | 1 | 0 | -1 |
| 4 | Cara Manuel | 05:44 | 1-3 | 0-2 | 0-0 | 0 | 0 | 0 | 2 | 0 | 2 | 0 | 0 | 0 | 0 | 0 | -2 |
| 13 | Paige Fowler | 05:51 | 0-0 | 0-0 | 0-0 | 0 | 3 | 3 | 1 | 1 | 0 | 0 | 0 | 0 | 0 | 0 | -2 |
| 5 | London Hawkins | 02:29 | 0-0 | 0-0 | 0-0 | 0 | 0 | 0 | 1 | 0 | 0 | 0 | 0 | 0 | 0 | 0 | -4 |
| 21 | Alandyn Simmons | 02:16 | 0-1 | 0-0 | 0-0 | 0 | 0 | 0 | 0 | 0 | 0 | 0 | 0 | 0 | 0 | 0 | -3 |
| 24 | Rian Lenox | 02:09 | 0-0 | 0-0 | 1-2 | 1 | 0 | 1 | 0 | 1 | 1 | 0 | 0 | 1 | 0 | 0 | -3 |
| Team | | | | | | 1 | 1 | 2 | | | 0 | | 0 | | | | |
| Tota | als | | 7-18 | 1-7 | 1-2 | 4 | 6 | 10 | 6 | 3 | 16 | 2 | 1 | 1 | 2 | 0 | -5 |

| Shootin | Shooting By Period | | | | | | | | | | | | |
|---------------------|--------------------|-------|--|--|--|--|--|--|--|--|--|--|--|
| 3 rd FG% | 7-18 | 38.9% | | | | | | | | | | | |
| 3PT% | 1-7 | 14.3% | | | | | | | | | | | |
| FT% | 1-2 | 50% | | | | | | | | | | | |
| GMFG% | 7-18 | 38.9% | | | | | | | | | | | |
| 3PT% | 1-7 | 14.3% | | | | | | | | | | | |
| FT% | 1-2 | 50.0% | | | | | | | | | | | |

Dead Ball Rebounds: 1, 0

Technical Fouls: NONE

Chillicothe - 21

| | | | FG | 3P | FT | Rebounds For | | Fouls TP | | Λς. | ΤO | ст | Blocks | | +/- | | |
|------|------------------|-------|------|-----|-----|--------------|----|----------|----|-----|----|----|--------|----|-----|----|-----|
| NO. | Name | Min | M-A | M-A | M-A | OR | DR | TOT | PF | FD | IF | 43 | 10 | 31 | BS | BA | .,- |
| 0 | Kayanna Cranmer | 08:00 | 1-4 | 0-0 | 0-0 | 1 | 1 | 2 | 0 | 1 | 2 | 2 | 0 | 0 | 0 | 0 | 5 |
| 2 | Delanie Kieffer | 08:00 | 0-2 | 0-1 | 2-2 | 0 | 2 | 2 | 0 | 1 | 2 | 0 | 0 | 0 | 0 | 0 | 5 |
| 4 | Beetsma Lyla | 08:00 | 2-3 | 0-0 | 0-0 | 0 | 1 | 1 | 1 | 0 | 4 | 0 | 0 | 0 | 0 | 1 | 5 |
| 10 | Jolie Bonderer | 08:00 | 5-5 | 0-0 | 3-5 | 0 | 1 | 1 | 1 | 4 | 13 | 2 | 1 | 0 | 0 | 0 | 5 |
| 21 | Elizabeth Oliver | 02:09 | 0-1 | 0-0 | 0-0 | 0 | 0 | 0 | 1 | 0 | 0 | 0 | 0 | 1 | 0 | 1 | -2 |
| 11 | Lydia Bonderer | 05:51 | 0-0 | 0-0 | 0-0 | 2 | 1 | 3 | 0 | 0 | 0 | 0 | 0 | 0 | 0 | 0 | 7 |
| Team | | | | | | 0 | 1 | 1 | | | 0 | | 0 | | | | |
| Tota | ls | | 8-15 | 0-1 | 5-7 | 3 | 7 | 10 | 3 | 6 | 21 | 4 | 1 | 1 | 0 | 2 | 5 |

| Shootin | Shooting By Period | | | | | | | | | | | | | | |
|---------------------|--------------------|-------|--|--|--|--|--|--|--|--|--|--|--|--|--|
| 3 rd FG% | 8-15 | 53.3% | | | | | | | | | | | | | |
| 3PT% | 0-1 | 0.0% | | | | | | | | | | | | | |
| FT% | 5-7 | 71.4% | | | | | | | | | | | | | |
| GMFG% | 8-15 | 53.3% | | | | | | | | | | | | | |
| 3PT% | 0-1 | 0.0% | | | | | | | | | | | | | |
| FT% | 5-7 | 71.4% | | | | | | | | | | | | | |

Dead Ball Rebounds: 0, 0

| | LIF | CHI |
|------------------|--------------------------|--------------------------|
| Biggest lead | 9 (3 rd 5:43) | 2 (3 rd 0:18) |
| Best Scoring Run | 6 (3 rd 5:43) | 6 (3 rd 4:50) |
| Lead Changes | | 1 |
| Times Tied | ; | 3 |
| Time with Lead | 06:18 | 00:53 |

| Points from | LIF | CHI |
|---------------|-----|-----|
| Turnovers | 1 | 0 |
| Paint | 8 | 14 |
| Second Chance | 3 | 4 |
| Fast Breaks | 0 | 0 |
| Bench | 1 | 0 |

| | | | | | Scori | |
|-----|-----|-----|-----|-----|-------|-----|
| | 1st | 2nd | 3rd | 4th | OT1 | TOT |
| LIF | 19 | 19 | 16 | 15 | 16 | 85 |
| СНІ | 16 | 17 | 21 | 15 | 8 | 77 |



Official Basketball Play by Play- 4th Period **Lift for Life Academy at Chillicothe** 03/13/24 Mzzou Arena, Columbia MO MSHSAA Show-Me Showdown - Class 4 Girls Semi 2

etball Play by Play - 4th Period Game Time: 8:00 AM
Academy at Chillicothe Game Duration: 1:37

Officials: Brandon Harris, Robert Thiel, Paul Fitzwater

Period 4

Period Starters:

 LIF
 1 Manuel A
 2 Harris Z
 3 Polk D
 21 Simmons A
 24 Lenox R

 CHI
 0 Cranmer K
 2 Kieffer D
 4 Lyla B
 10 Bonderer J
 11 Bonderer L

| CHI | 0 Cranmer K 2 Kieffer D | 4 Lyla B | | 10 Bonderer J 11 Bonderer L |
|-----------|--|----------|------|---|
| Game Time | LIF | Score | Diff | СН |
| 07:49 | 21 SIMMONS A2pt FG in the paint, layup missed | | | |
| 07:46 | | | | 10 BONDERER J defensive rebound (6) |
| 07:38 | | | | 10 BONDERER J 2pt FG in the paint, layup missed |
| 07:35 | 1 MANUEL Adefensive rebound (6) | | | |
| 07:28 | 2 HARRIS Z 2pt FG in the paint, layup missed | | | |
| 07:24 | | | | 10 BONDERER J defensive rebound (7) |
| 07:11 | | | | 0 CRANMER K 2pt FG in the paint, layup missed |
| 07:08 | 21 SIMMONS Adefensive rebound (4) | | | |
| 07:04 | 2 HARRIS Z 3pt FG, jump shot missed | | | |
| 07:00 | | | | 11 BONDERER L defensive rebound (5) |
| 06:46 | 1 MANUEL Asteal (2) | | | 10 BONDERER J turnover bad pass (6) |
| 06:41 | 3 POLK D 2pt FG fast break from turnover in the paint, layup made (12) | 56-54 | 2 | |
| 06:26 | 2 HARRIS Z foul personal (3 - 1) | | | 10 BONDERER J foul drawn (9) |
| 06:26 | | | | 0 CRANMER K substitution out |
| 06:26 | | | | 21 OLIVER E substitution in |
| 06:21 | | 56-56 | 0 | 4 LYLAB 2pt FG in the paint, layup made (7) |
| 06:00 | 21 SIMMONS A 2pt FG in the paint, layup missed | | | |
| 05:57 | | | | 21 OLIVER E defensive rebound (3) |
| 05:51 | | | | 11 BONDERER L 2pt FG in the paint, layup blocked |
| 05:51 | 1 MANUEL A block (1) | | | |
| 05:47 | 1 MANUEL Adefensive rebound (7) | | | |
| 05:45 | 2 HARRIS Z 2pt FG fast break in the paint, layup made (23) | 58-56 | 2 | |
| 05:45 | 1 MANUEL Aassist (1) | | | |
| 05:38 | | | | Timeout 60 Sec |
| 05:38 | 21 SIMMONS A substitution out | | | |
| 05:38 | 13 FOWLER P substitution in | | | |
| 05:38 | | | | 11 BONDERER L substitution out |
| 05:38 | | | | 0 CRANMER K substitution in |
| 05:27 | | 58-58 | 0 | 0 CRANMER K 2pt FG in the paint, layup made (4) |
| 05:27 | | | | 10 BONDERER Jassist (8) |
| 05:10 | 3 POLK D 3pt FG, jump shot made (15) | 61-58 | 3 | · · · · · · · · · · · · · · · · · · · |
| 04:55 | | | | 21 OLIVER E 2pt FG in the paint, layup blocked |
| 04:55 | 13 FOWLER P block (1) | | | |
| 04:54 | () | | | offensive rebound (30) |
| 04:54 | | | | 0 CRANMER K 2pt FG second chance in the paint, layup missed |
| 04:52 | 24 LENOX R defensive rebound (7) | | | |
| 04:42 | 24 LENOXR 2pt FG in the paint, layup missed | | | |
| 04:40 | | | | 10 BONDERER J defensive rebound (8) |
| 04:22 | | | | 10 BONDERER J turnover bad pass (7) |
| 04:22 | 24 LENOXR substitution out | | | |
| 04:22 | 23 BROCK S substitution in | | | |
| 03:52 | 1 MANUEL A3pt FG from turnover, jump shot missed | | | |



Official Basketball Play by Play - 4th Period **Lift for Life Academy at Chillicothe** 03/13/24 Mzzou Arena, Columbia MO MSHSAA Show-Me Showdown - Class 4 Girls Semi 2

Game Time: 8:00 AM Game Duration: 1:37

| ~ | | | | |
|-----------|---|-------|------|---|
| Game Time | LIF | Score | Diff | CHI |
| 03:49 | | 04.04 | | defensive rebound (32) |
| 03:34 | 0.1145510.77 | 61-61 | 0 | 10 BONDERER J 3pt FG, jump shot made (26) |
| 03:18 | 2 HARRIS Z foul drawn (2) | 00.04 | | 4 LYLAB foul shooting (4 - 1) |
| 03:18 | 2 HARRIS Z free throw 1 - 2 made (24) | 62-61 | 1 | _ |
| 03:18 | 2 HARRIS Z free throw 2 - 2 missed | | | |
| 03:15 | 23 BROCK S offensive rebound (2) | | | |
| 02:49 | 2 HARRIS Z turnover lost ball (5) | | | 0 CRANMER K steal (2) |
| 02:48 | 1 MANUEL A foul personal (4 - 2) | | | 0 CRANMER K foul drawn (3) |
| 02:36 | | 62-63 | -1 | 4 LYLAB 2pt FG from turnover in the paint, layup made (9) |
| 02:36 | | | | 10 BONDERER J assist (9) |
| 02:12 | 3 POLK D 3pt FG, jump shot made (18) | 65-63 | 2 | |
| 01:58 | 13 FOWLER P foul personal (4 - 3) | | | 10 BONDERER J foul drawn (10) |
| 01:47 | | 65-65 | 0 | 10 BONDERER J 2pt FG in the paint, turnaround jump shot made (28) |
| 01:24 | 1 MANUEL A 3pt FG, jump shot missed | | | |
| 01:20 | offensive rebound (31) | | | |
| 01:20 | Timeout 60 Sec | | | |
| 01:16 | 2 HARRIS Z foul drawn (3) | | | 21 OLIVER E foul shooting (5 - 2) |
| 01:16 | 2 HARRIS Z free throw 1 - 2 made (25) | 66-65 | 1 | |
| 01:16 | 2 HARRIS Z free throw 2 - 2 made (26) | 67-65 | 2 | |
| 01:16 | | | | 21 OLIVER E substitution out |
| 01:16 | | | | 11 BONDERER L substitution in |
| 01:04 | | | | 10 BONDERER J 2pt FG in the paint, layup missed |
| 01:02 | 13 FOWLER P defensive rebound (4) | | | |
| 01:02 | 13 FOWLER P turnover travel (2) | | | |
| 01:00 | | | | Timeout 30 Sec |
| 01:00 | 3 POLK D foul personal (3 - 4) | | | 2 KIEFFER D foul drawn (3) |
| 01:00 | 13 FOWLER P substitution out | | | |
| 01:00 | 21 SIMMONS A substitution in | | | |
| 00:56 | 23 BROCK S foul shooting (4 - 5) | | | 10 BONDERER J foul drawn (11) |
| 00:56 | | 67-66 | 1 | 10 BONDERER J free throw fast break 1 - 2 made (29) |
| 00:56 | 23 BROCK S substitution out | | | |
| 00:56 | 13 FOWLER P substitution in | | | |
| 00:56 | | 67-67 | 0 | 10 BONDERER J free throw fast break 2 - 2 made (30) |
| 00:44 | 2 HARRIS Z 3pt FG, jump shot missed | | | |
| 00:37 | 21 SIMMONS A offensive rebound (5) | | | |
| 00:36 | 21 SIMMONS A 2pt FG second chance in the paint, layup blocked | | | |
| 00:36 | | | | 11 BONDERER L block (1) |
| 00:35 | | | | 10 BONDERER J defensive rebound (9) |
| 00:35 | | | | 11 BONDERER L turnover bad pass (1) |
| 00:35 | Timeout 30 Sec | | | |
| 00:16 | 3 POLK D 2pt FG from turnover in the paint, layup missed | | | |
| 00:12 | 21 SIMMONS A offensive rebound (6) | | | |
| 00:12 | 21 SIMMONS A foul drawn (1) | | | 4 LYLAB foul personal (5 - 3) |
| 00:12 | | | | 4 LYLAB substitution out |
| 00:12 | | | | 33 STATON E substitution in |
| 00:12 | 21 SIMMONS A2pt FG from turnover second chance in the paint, layup made (4) | 69-67 | 2 | |
| 00:12 | 13 FOWLER P assist (2) | | | |
| | ` ' | l . | | |



Official Basketball Play by Play - 4th Period **Lift for Life Academy at Chillicothe** 03/13/24 Mzzou Arena, Columbia MO MSHSAA Show-Me Showdown - Class 4 Girls Semi 2

Officials: Brandon Harris, Robert Thiel, Paul Fitzwater

Game Time: 8:00 AM Game Duration: 1:37

| • | | | | Officials. Dialidoff airio, Foscit filici, Fadi Fizzware |
|-----------|-----|---------------|------|---|
| Game Time | LIF | Score | Diff | CHI |
| 00:12 | | | | Timeout 30 Sec |
| 00:12 | | | | 33 STATON E substitution out |
| 00:12 | | | | 23 MARSH L substitution in |
| 00:12 | | | | Timeout 60 Sec |
| 00:04 | | 69-69 | 0 | 10 BONDERER J 2pt FG fast break in the paint, layup made (32) |
| 00:04 | | | | 0 CRANMER K assist (4) |
| <u>.</u> | | END OF PERIOD | | |
| | | LIF 69-69 CHI | | |



Official Basketball Box Score - 4th Period **Lift for Life Academy at Chillicothe**

03/13/24 Mzzou Arena, Columbia MO MSHSAA Show-Me Showdown - Class 4 Girls Semi 2 Game Time: 8:00 AM Game Duration: 1:37

Officials: Brandon Harris, Robert Thiel, Paul Fitzwater

Lift for Life Academy - 15

| | | | FG | 3P | FT | Re | bou | ınds | Fo | Fouls | | AC | то | CT. | Blo | cks | +/- |
|------|------------------|-------|------|-----|-----|----|-----|------|----|-------|----|----|----|-----|-----|-----|-----|
| NO. | Name | Min | M-A | M-A | M-A | OR | DR | TOT | PF | FD | TP | AS | 10 | 31 | BS | BA | .,- |
| 1 | Amaya Manuel | 08:00 | 0-2 | 0-2 | 0-0 | 0 | 2 | 2 | 1 | 0 | 0 | 1 | 0 | 1 | 1 | 0 | 0 |
| 2 | Zha'Viara Harris | 08:00 | 1-4 | 0-2 | 3-4 | 0 | 0 | 0 | 1 | 2 | 5 | 0 | 1 | 0 | 0 | 0 | 0 |
| 3 | Diamond Polk | 08:00 | 3-4 | 2-2 | 0-0 | 0 | 0 | 0 | 1 | 0 | 8 | 0 | 0 | 0 | 0 | 0 | 0 |
| 4 | Cara Manuel | 00:00 | 0-0 | 0-0 | 0-0 | 0 | 0 | 0 | 0 | 0 | 0 | 0 | 0 | 0 | 0 | 0 | 0 |
| 13 | Paige Fowler | 05:34 | 0-0 | 0-0 | 0-0 | 0 | 1 | 1 | 1 | 0 | 0 | 1 | 1 | 0 | 1 | 0 | -1 |
| 24 | Rian Lenox | 03:38 | 0-1 | 0-0 | 0-0 | 0 | 1 | 1 | 0 | 0 | 0 | 0 | 0 | 0 | 0 | 0 | 3 |
| 23 | Saudia Brock | 03:26 | 0-0 | 0-0 | 0-0 | 1 | 0 | 1 | 1 | 0 | 0 | 0 | 0 | 0 | 0 | 0 | -2 |
| 21 | Alandyn Simmons | 03:22 | 1-4 | 0-0 | 0-0 | 2 | 1 | 3 | 0 | 1 | 2 | 0 | 0 | 0 | 0 | 1 | 0 |
| Tear | n | | | | | 1 | 0 | 1 | | | 0 | | 0 | | | | |
| Tota | ıls | | 5-15 | 2-6 | 3-4 | 4 | 5 | 9 | 5 | 3 | 15 | 2 | 2 | 1 | 2 | 1 | 0 |

| Shootin | Shooting By Period | | | | | | | | | |
|---------------------|--------------------|-------|--|--|--|--|--|--|--|--|
| 4 th FG% | 5-15 | 33.3% | | | | | | | | |
| 3PT% | 2-6 | 33.3% | | | | | | | | |
| FT% | 3-4 | 75% | | | | | | | | |
| GMFG% | 5-15 | 33.3% | | | | | | | | |
| 3PT% | 2-6 | 33.3% | | | | | | | | |
| FT% | 3-4 | 75.0% | | | | | | | | |

Dead Ball Rebounds: 0, 0

Technical Fouls: NONE

Chillicothe - 15

| | | | FG | 3P | FT | Re | bou | ınds | Fo | uls | TP | ۸6 | то | ст | Blo | cks | +/- |
|------|------------------|-------|------|-----|-----|----|-----|------|----|-----|----|----|----|----|-----|-----|-----|
| NO. | Name | Min | M-A | M-A | M-A | OR | DR | TOT | PF | FD | IF | 2 | 2 | 5 | BS | BA | Τ/- |
| 0 | Kayanna Cranmer | 07:12 | 1-3 | 0-0 | 0-0 | 0 | 0 | 0 | 0 | 1 | 2 | 1 | 0 | 1 | 0 | 0 | 0 |
| 2 | Delanie Kieffer | 08:00 | 0-0 | 0-0 | 0-0 | 0 | 0 | 0 | 0 | 1 | 0 | 0 | 0 | 0 | 0 | 0 | 0 |
| 4 | Beetsma Lyla | 07:48 | 2-2 | 0-0 | 0-0 | 0 | 0 | 0 | 2 | 0 | 4 | 0 | 0 | 0 | 0 | 0 | 0 |
| 10 | Jolie Bonderer | 08:00 | 3-5 | 1-1 | 2-2 | 0 | 4 | 4 | 0 | 3 | 9 | 2 | 2 | 0 | 0 | 0 | 0 |
| 21 | Elizabeth Oliver | 05:10 | 0-1 | 0-0 | 0-0 | 0 | 1 | 1 | 1 | 0 | 0 | 0 | 0 | 0 | 0 | 1 | 0 |
| 11 | Lydia Bonderer | 03:38 | 0-1 | 0-0 | 0-0 | 0 | 1 | 1 | 0 | 0 | 0 | 0 | 1 | 0 | 1 | 1 | 0 |
| 33 | Emerson Staton | 00:01 | 0-0 | 0-0 | 0-0 | 0 | 0 | 0 | 0 | 0 | 0 | 0 | 0 | 0 | 0 | 0 | -2 |
| 23 | Landry Marsh | 00:12 | 0-0 | 0-0 | 0-0 | 0 | 0 | 0 | 0 | 0 | 0 | 0 | 0 | 0 | 0 | 0 | 2 |
| Tear | n | | | | • | 1 | 1 | 2 | | | 0 | | 0 | | | | |
| Tota | ıls | | 6-12 | 1-1 | 2-2 | 1 | 7 | 8 | 3 | 5 | 15 | 3 | 3 | 1 | 1 | 2 | 0 |

| Shooting By Period | | | | | | | | |
|---------------------|------|--------|--|--|--|--|--|--|
| 4 th FG% | 6-12 | 50.0% | | | | | | |
| 3PT% | 1-1 | 100.0% | | | | | | |
| FT% | 2-2 | 100% | | | | | | |
| GMFG% | 6-12 | 50.0% | | | | | | |
| 3PT% | 1-1 | 100.0% | | | | | | |
| FT% | 2-2 | 100.0% | | | | | | |

Dead Ball Rebounds: 0, 0

| Ta alamia al | Faula: NONE | • |
|--------------|-----------------------|---|
| i ecnnical | l Fouls : NONE | |

| | LIF CHI | | | | | | |
|------------------|--------------------------|--------------------------|--|--|--|--|--|
| Biggest lead | 3 (4 th 5:10) | 1 (4 th 2:36) | | | | | |
| Best Scoring Run | 3 (4 th 5:10) | 3 (4 th 3:34) | | | | | |
| Lead Changes | 3 | | | | | | |
| Times Tied | 6 | | | | | | |
| Time with Lead | 03:48 | 00:24 | | | | | |

| _ | _ | _ |
|---------------|-----|-----|
| Points from | LIF | CHI |
| Turnovers | 4 | 4 |
| Paint | 6 | 10 |
| Second Chance | 4 | 0 |
| Fast Breaks | 4 | 4 |
| Bench | 2 | 0 |

| Period by Period Scoring | | | | | | | | | | |
|--------------------------|-----|-----|-----|-----|-----|-----|--|--|--|--|
| | 1st | 2nd | 3rd | 4th | OT1 | TOT | | | | |
| LIF | 19 | 19 | 16 | 15 | 16 | 85 | | | | |
| СНІ | 16 | 17 | 21 | 15 | 8 | 77 | | | | |



Official Basketball Box Score - Second Half **Lift for Life Academy at Chillicothe**

03/13/24 Mzzou Arena, Columbia MO MSHSAA Show-Me Showdown - Class 4 Girls Semi 2 Game Time: 8:00 AM Game Duration: 1:37

Officials: Brandon Harris, Robert Thiel, Paul Fitzwater

Lift for Life Academy - 31

| | | | FG | 3P | FT | Re | bοι | ınds | Fo | uls | TD AS | | TP | то | СТ | Blo | cks | +/- |
|------|------------------|-------|-------|------|-----|----|-----|------|----|-----|-------|----|----|----|----|-----|-----|-----|
| NO. | Name | Min | M-A | M-A | M-A | OR | DR | TOT | PF | FD | IF | AS | 10 | 31 | BS | BA | +/- | |
| 1 | Amaya Manuel | 16:00 | 0-4 | 0-3 | 0-0 | 0 | 3 | 3 | 1 | 1 | 0 | 1 | 0 | 1 | 1 | 0 | -5 | |
| 2 | Zha'Viara Harris | 16:00 | 6-13 | 1-5 | 3-4 | 1 | 0 | 1 | 2 | 2 | 16 | 1 | 2 | 0 | 1 | 0 | -5 | |
| 3 | Diamond Polk | 13:31 | 4-7 | 2-3 | 0-0 | 1 | 1 | 2 | 2 | 0 | 10 | 1 | 0 | 0 | 1 | 0 | -1 | |
| 4 | Cara Manuel | 05:44 | 1-3 | 0-2 | 0-0 | 0 | 0 | 0 | 2 | 0 | 2 | 0 | 0 | 0 | 0 | 0 | -2 | |
| 13 | Paige Fowler | 11:25 | 0-0 | 0-0 | 0-0 | 0 | 4 | 4 | 2 | 1 | 0 | 1 | 1 | 0 | 1 | 0 | -3 | |
| 5 | London Hawkins | 02:29 | 0-0 | 0-0 | 0-0 | 0 | 0 | 0 | 1 | 0 | 0 | 0 | 0 | 0 | 0 | 0 | -4 | |
| 21 | Alandyn Simmons | 05:38 | 1-5 | 0-0 | 0-0 | 2 | 1 | 3 | 0 | 1 | 2 | 0 | 0 | 0 | 0 | 1 | -3 | |
| 24 | Rian Lenox | 05:47 | 0-1 | 0-0 | 1-2 | 1 | 1 | 2 | 0 | 1 | 1 | 0 | 0 | 1 | 0 | 0 | 0 | |
| 23 | Saudia Brock | 03:26 | 0-0 | 0-0 | 0-0 | 1 | 0 | 1 | 1 | 0 | 0 | 0 | 0 | 0 | 0 | 0 | -2 | |
| Tear | n | | | | | 2 | 1 | 3 | | | 0 | | 0 | | | | | |
| Tota | als | | 12-33 | 3-13 | 4-6 | 8 | 11 | 19 | 11 | 6 | 31 | 4 | 3 | 2 | 4 | 1 | -5 | |

| Shooting By Period | | | | | | | | | | |
|---------------------|-------|-------|--|--|--|--|--|--|--|--|
| 3 rd FG% | 7-18 | 38.9% | | | | | | | | |
| 3PT% | 1-7 | 14.3% | | | | | | | | |
| FT% | 1-2 | 50% | | | | | | | | |
| 4 th FG% | 5-15 | 33.3% | | | | | | | | |
| 3PT% | 2-6 | 33.3% | | | | | | | | |
| FT% | 3-4 | 75% | | | | | | | | |
| GMFG% | 12-33 | 36.4% | | | | | | | | |
| 3PT% | 3-13 | 23.1% | | | | | | | | |
| FT% | 4-6 | 66.7% | | | | | | | | |

Dead Ball Rebounds: 1, 0

Technical Fouls: NONE

Chillicothe - 36

| | | | FG | 3P | FT | Re | bou | nds | Fo | uls | ΤP | TP | ΤÞ | тр | тр | TD | ۸6 | ΤO | ет | Blocks | | +/- |
|------|------------------|-------|-------|-----|-----|----|-----|-----|----|-----|----|----|----|----|----|----|-----|----|----|--------|--|-----|
| NO. | Name | Min | M-A | M-A | M-A | OR | DR | TOT | PF | FD | IP | ? | 2 | 5 | BS | BA | +/- | | | | | |
| 0 | Kayanna Cranmer | 15:12 | 2-7 | 0-0 | 0-0 | 1 | 1 | 2 | 0 | 2 | 4 | 3 | 0 | 1 | 0 | 0 | 5 | | | | | |
| 2 | Delanie Kieffer | 16:00 | 0-2 | 0-1 | 2-2 | 0 | 2 | 2 | 0 | 2 | 2 | 0 | 0 | 0 | 0 | 0 | 5 | | | | | |
| 4 | Beetsma Lyla | 15:48 | 4-5 | 0-0 | 0-0 | 0 | 1 | 1 | 3 | 0 | 8 | 0 | 0 | 0 | 0 | 1 | 5 | | | | | |
| 10 | Jolie Bonderer | 16:00 | 8-10 | 1-1 | 5-7 | 0 | 5 | 5 | 1 | 7 | 22 | 4 | 3 | 0 | 0 | 0 | 5 | | | | | |
| 21 | Elizabeth Oliver | 07:19 | 0-2 | 0-0 | 0-0 | 0 | 1 | 1 | 2 | 0 | 0 | 0 | 0 | 1 | 0 | 2 | -2 | | | | | |
| 11 | Lydia Bonderer | 09:29 | 0-1 | 0-0 | 0-0 | 2 | 2 | 4 | 0 | 0 | 0 | 0 | 1 | 0 | 1 | 1 | 7 | | | | | |
| 33 | Emerson Staton | 00:01 | 0-0 | 0-0 | 0-0 | 0 | 0 | 0 | 0 | 0 | 0 | 0 | 0 | 0 | 0 | 0 | -2 | | | | | |
| 23 | Landry Marsh | 00:12 | 0-0 | 0-0 | 0-0 | 0 | 0 | 0 | 0 | 0 | 0 | 0 | 0 | 0 | 0 | 0 | 2 | | | | | |
| Tear | n | | | | | 1 | 2 | 3 | | | 0 | | 0 | | | | | | | | | |
| Tota | ıls | | 14-27 | 1-2 | 7-9 | 4 | 14 | 18 | 6 | 11 | 36 | 7 | 4 | 2 | 1 | 4 | 5 | | | | | |

| Shooting By Period | | | | | | | | | |
|---------------------|-------|--------|--|--|--|--|--|--|--|
| 3 rd FG% | 8-15 | 53.3% | | | | | | | |
| 3PT% | 0-1 | 0.0% | | | | | | | |
| FT% | 5-7 | 71.4% | | | | | | | |
| 4 th FG% | 6-12 | 50.0% | | | | | | | |
| 3PT% | 1-1 | 100.0% | | | | | | | |
| FT% | 2-2 | 100% | | | | | | | |
| GMFG% | 14-27 | 51.9% | | | | | | | |
| 3PT% | 1-2 | 50.0% | | | | | | | |
| FT% | 7-9 | 77.8% | | | | | | | |

Dead Ball Rebounds: 0, 0

| | LIF | CHI | | | |
|-------------------------|--------------------------|--------------------------|--|--|--|
| Biggest lead | 9 (3 rd 5:43) | 2 (3 rd 0:18) | | | |
| Best Scoring Run | 6 (3 rd 5:43) | 6 (3 rd 4:50) | | | |
| Lead Changes | 4 | | | | |
| Times Tied | 9 | | | | |
| Time with Lead | 10:06 | 01:17 | | | |

| _ | _ | |
|---------------|-----|-----|
| Points from | LIF | CHI |
| Turnovers | 5 | 4 |
| Paint | 14 | 24 |
| Second Chance | 7 | 4 |
| Fast Breaks | 4 | 4 |
| Bench | 3 | 0 |

| Period by Period Scoring | | | | | | | | | |
|--------------------------|-------------------------|----|----|----|----|----|--|--|--|
| | 1st 2nd 3rd 4th OT1 TOT | | | | | | | | |
| LIF | 19 | 19 | 16 | 15 | 16 | 85 | | | |
| СНІ | 16 | 17 | 21 | 15 | 8 | 77 | | | |



Official Basketball Play by Play - 1st OT **Lift for Life Academy at Chillicothe**

03/13/24 Mzzou Arena, Columbia MO MSHSAA Show-Me Showdown - Class 4 Girls Semi 2 Game Time: 8:00 AM Game Duration: 1:37

Officials: Brandon Harris, Robert Thiel, Paul Fitzwater

Overtime 1

Period Starters:

 LIF
 1 Manuel A
 2 Harris Z
 3 Polk D
 13 Fowler P
 21 Simmons A

 CHI
 0 Cranmer K
 2 Kieffer D
 10 Bonderer J
 11 Bonderer L
 33 Staton E

| Game Time | LIF | Score | Diff | CHI |
|-----------|--|-------|------|--|
| 04:00 | | | | 23 MARSH L substitution out |
| 04:00 | | | | 33 STATON E substitution in |
| 04:00 | 13 FOWLER P jumpball won | | | 10 BONDERER J jumpball lost |
| 03:37 | 3 POLK D 2pt FG outside the paint, jump shot missed | | | |
| 03:35 | 13 FOWLER P offensive rebound (5) | | | |
| 03:35 | 13 FOWLER P foul drawn (2) | | | 33 STATON E foul shooting (1 - 4) |
| 03:35 | 13 FOWLER P free throw 1 - 2 missed | | | |
| 03:35 | offensive dead ball rebound (3) | | | |
| 03:35 | 13 FOWLER P free throw 2 - 2 made (1) | 70-69 | 1 | |
| 03:27 | | 70-71 | -1 | 0 CRANMER K 2pt FG in the paint, layup made (6) |
| 03:07 | 1 MANUEL A3pt FG, jump shot made (15) | 73-71 | 2 | |
| 03:07 | 2 HARRIS Z assist (4) | | | |
| 02:53 | 3 POLK D steal (4) | | | 10 BONDERER J turnover bad pass (8) |
| 02:48 | 3 POLK D 2pt FG from turnover in the paint, layup missed | | | |
| 02:47 | 3 POLK D offensive rebound (4) | | | |
| 02:47 | 3 POLK D foul drawn (3) | | | 10 BONDERER J foul shooting (2 - 5) |
| 02:47 | 3 POLK D free throw fast break 1 - 2 made (19) | 74-71 | 3 | |
| 02:46 | 3 POLK D free throw fast break 2 - 2 missed | | | |
| 02:42 | 13 FOWLER P offensive rebound (6) | | | |
| 02:17 | 1 MANUEL A 3pt FG second chance, jump shot missed | | | |
| 02:13 | 21 SIMMONS A offensive rebound (7) | | | |
| 02:12 | 21 SIMMONS A2pt FG second chance in the paint, layup missed | | | |
| 02:09 | | | | 2 KIEFFER D defensive rebound (6) |
| 02:03 | 2 HARRIS Z steal (3) | | | 10 BONDERER J turnover lost ball (9) |
| 01:59 | 2 HARRIS Z 2pt FG fast break from turnover in the paint, layup made (28) | 76-71 | 5 | |
| 01:47 | 13 FOWLER P steal (2) | | | 0 CRANMER K turnover bad pass (2) |
| 01:43 | 2 HARRIS Z foul drawn (4) | | | 10 BONDERER J foul shooting (3 - 6) |
| 01:43 | 2 HARRIS Z free throw fast break 1 - 2 missed | | | |
| 01:43 | offensive dead ball rebound (4) | | | |
| 01:43 | 2 HARRIS Z free throw fast break 2 - 2 made (29) | 77-71 | 6 | |
| 01:37 | | | | 0 CRANMER K turnover travel (3) |
| 01:37 | | | | Timeout 60 Sec |
| 01:37 | | | | 33 STATON E substitution out |
| 01:37 | | | | 22 BAXTER D substitution in |
| 01:27 | 21 SIMMONS A2pt FG from turnover in the paint, layup made (6) | 79-71 | 8 | |
| 01:15 | | 79-73 | 6 | 10 BONDERER J 2pt FG in the paint, jump shot made (34) |
| 01:15 | | | | 0 CRANMER K assist (5) |
| 01:05 | 1 MANUEL A foul drawn (5) | | | 0 CRANMER K foul personal (2 - 7) |
| 01:05 | 1 MANUEL A free throw 1 - 2 missed | | | |
| 01:05 | offensive dead ball rebound (5) | | | |
| 01:05 | 1 MANUEL A free throw 2 - 2 made (16) | 80-73 | 7 | |



Official Basketball Play by Play-1st OT **Lift for Life Academy at Chillicothe**

Game Time: 8:00 AM Game Duration: 1:37

03/13/24 Mzzou Arena, Columbia MO MSHSAA Show-Me Showdown - Class 4 Girls Semi 2

| Game Time | LIF | Score | Diff | CH | | | |
|-----------|--|-------------|------|--|--|--|--|
| 00:57 | 3 POLK D foul shooting (4 - 6) | | | 0 CRANMER K foul drawn (4) | | | |
| 00:57 | | 80-74 | 6 | 0 CRANMER K free throw fast break 1 - 2 made (7) | | | |
| 00:57 | | 80-75 | 5 | 0 CRANMER K free throw fast break 2 - 2 made (8) | | | |
| 00:47 | 13 FOWLER P 2pt FG in the paint, layup made (3) | 82-75 | 7 | | | | |
| 00:47 | 21 SIMMONS Aassist (2) | | | | | | |
| 00:36 | | 82-77 | 5 | 10 BONDERER J 2pt FG outside the paint, floating jump shot made (36) | | | |
| 00:33 | 2 HARRIS Z foul drawn (5) | | | 22 BAXTER D foul personal (1 - 8) | | | |
| 00:33 | 2 HARRIS Z free throw fast break 1 - 2 made (30) | 83-77 | 6 | | | | |
| 00:32 | 2 HARRIS Z free throw fast break 2 - 2 missed | | | | | | |
| 00:30 | 21 SIMMONS A offensive rebound (8) | | | | | | |
| 00:23 | 2 HARRIS Z foul drawn (6) | | | 2 KIEFFER D foul personal (2 - 9) | | | |
| 00:23 | 2 HARRIS Z free throw 1 - 2 made (31) | 84-77 | 7 | | | | |
| 00:23 | 2 HARRIS Z free throw 2 - 2 made (32) | 85-77 | 8 | | | | |
| 00:11 | | | | 2 KIEFFER D 2pt FG in the paint, layup missed | | | |
| 80:00 | 13 FOWLER P defensive rebound (7) | | | | | | |
| | | END OF GAME | | • | | | |
| | LIF85-77 CHI | | | | | | |



Official Basketball Box Score - 1st OT **Lift for Life Academy at Chillicothe**

03/13/24 Mzzou Arena, Columbia MO MSHSAA Show-Me Showdown - Class 4 Girls Semi 2 Game Time: 8:00 AM Game Duration: 1:37

Officials: Brandon Harris, Robert Thiel, Paul Fitzwater

Lift for Life Academy - 16

| | | | FG | 3P | FT | Re | bou | ınds | Fo | uls | TD | ۸C | то | ст | Blo | cks | +/- |
|------|------------------|-------|-----|-----|------|----|-----|------|----|-----|----|----|----|----|-----|-----|-------------|
| NO. | Name | Min | M-A | M-A | M-A | OR | DR | TOT | PF | FD | IF | AS | 10 | 31 | BS | BA | - /- |
| 1 | Amaya Manuel | 04:00 | 1-2 | 1-2 | 1-2 | 0 | 0 | 0 | 0 | 1 | 4 | 0 | 0 | 0 | 0 | 0 | 8 |
| 2 | Zha'Viara Harris | 04:00 | 1-1 | 0-0 | 4-6 | 0 | 0 | 0 | 0 | 3 | 6 | 1 | 0 | 1 | 0 | 0 | 8 |
| 3 | Diamond Polk | 04:00 | 0-2 | 0-0 | 1-2 | 1 | 0 | 1 | 1 | 1 | 1 | 0 | 0 | 1 | 0 | 0 | 8 |
| 4 | Cara Manuel | 00:00 | 0-0 | 0-0 | 0-0 | 0 | 0 | 0 | 0 | 0 | 0 | 0 | 0 | 0 | 0 | 0 | 0 |
| 13 | Paige Fowler | 04:00 | 1-1 | 0-0 | 1-2 | 2 | 1 | 3 | 0 | 1 | 3 | 0 | 0 | 1 | 0 | 0 | 8 |
| 21 | Alandyn Simmons | 04:00 | 1-2 | 0-0 | 0-0 | 2 | 0 | 2 | 0 | 0 | 2 | 1 | 0 | 0 | 0 | 0 | 8 |
| Tear | n | | | | | 0 | 0 | 0 | | | 0 | | 0 | | | | |
| Tota | als | | 4-8 | 1-2 | 7-12 | 5 | 1 | 6 | 1 | 6 | 16 | 2 | 0 | 3 | 0 | 0 | 8 |

| Shooting By Period | | | | | | | | | | |
|--------------------|------|-------|--|--|--|--|--|--|--|--|
| OT FG% | 4-8 | 50.0% | | | | | | | | |
| 3PT% | 1-2 | 50.0% | | | | | | | | |
| FT% | 7-12 | 58.3% | | | | | | | | |
| GMFG% | 4-8 | 50.0% | | | | | | | | |
| 3PT% | 1-2 | 50.0% | | | | | | | | |
| FT% | 7-12 | 58.3% | | | | | | | | |

Dead Ball Rebounds: 3, 0

Technical Fouls: NONE

Chillicothe - 8

| | | | FG | 3P | FT | Re | bou | nds | Fo | uls | TP | 46 | то | СТ | Blo | cks | +/- |
|------|------------------|-------|-----|-----|-----|----|-----|-----|----|-----|----|----|----|----|-----|-----|-----|
| NO. | Name | Min | M-A | M-A | M-A | OR | DR | TOT | PF | FD | IF | AS | 10 | 31 | BS | BA | -/- |
| 0 | Kayanna Cranmer | 04:00 | 1-1 | 0-0 | 2-2 | 0 | 0 | 0 | 1 | 1 | 4 | 1 | 2 | 0 | 0 | 0 | -8 |
| 2 | Delanie Kieffer | 04:00 | 0-1 | 0-0 | 0-0 | 0 | 1 | 1 | 1 | 0 | 0 | 0 | 0 | 0 | 0 | 0 | -8 |
| 4 | Beetsma Lyla | 00:00 | 0-0 | 0-0 | 0-0 | 0 | 0 | 0 | 0 | 0 | 0 | 0 | 0 | 0 | 0 | 0 | 0 |
| 10 | Jolie Bonderer | 04:00 | 2-2 | 0-0 | 0-0 | 0 | 0 | 0 | 2 | 0 | 4 | 0 | 2 | 0 | 0 | 0 | -8 |
| 21 | Elizabeth Oliver | 00:00 | 0-0 | 0-0 | 0-0 | 0 | 0 | 0 | 0 | 0 | 0 | 0 | 0 | 0 | 0 | 0 | 0 |
| 11 | Lydia Bonderer | 04:00 | 0-0 | 0-0 | 0-0 | 0 | 0 | 0 | 0 | 0 | 0 | 0 | 0 | 0 | 0 | 0 | -8 |
| 23 | Landry Marsh | 00:00 | 0-0 | 0-0 | 0-0 | 0 | 0 | 0 | 0 | 0 | 0 | 0 | 0 | 0 | 0 | 0 | 0 |
| 33 | Emerson Staton | 02:23 | 0-0 | 0-0 | 0-0 | 0 | 0 | 0 | 1 | 0 | 0 | 0 | 0 | 0 | 0 | 0 | -6 |
| 22 | Dawson Baxter | 01:37 | 0-0 | 0-0 | 0-0 | 0 | 0 | 0 | 1 | 0 | 0 | 0 | 0 | 0 | 0 | 0 | -2 |
| Tean | n | • | • | | | 0 | 0 | 0 | | | 0 | | 0 | | | | |
| Tota | ls | | 3-4 | 0-0 | 2-2 | 0 | 1 | 1 | 6 | 1 | 8 | 1 | 4 | 0 | 0 | 0 | -8 |

| Shooting By Period | | | | | | | | | |
|--------------------|-----|--------|--|--|--|--|--|--|--|
| OT FG% | 3-4 | 75.0% | | | | | | | |
| 3PT% | 0-0 | 0.0% | | | | | | | |
| FT% | 2-2 | 100% | | | | | | | |
| GMFG% | 3-4 | 75.0% | | | | | | | |
| 3PT% | 0-0 | 0.0% | | | | | | | |
| FT% | 2-2 | 100.0% | | | | | | | |

Dead Ball Rebounds: 0, 0

| | LIF | CHI | | | | | |
|-------------------------|------------------|------------------|--|--|--|--|--|
| Biggest lead | 8 (1 st OT 1:27) | 1 (1 st OT 3:27) | | | | | |
| Best Scoring Run | 9 (1 st OT 1:27) | 2 (1 st OT 3:27) | | | | | |
| Lead Changes | 3 | | | | | | |
| Times Tied | 0 | | | | | | |
| Time with Lead | 03:15 | 00.50 | | | | | |

| _ | _ | _ |
|---------------|-----|-----|
| Points from | LIF | CHI |
| Turnovers | 6 | 0 |
| Paint | 6 | 4 |
| Second Chance | 4 | 0 |
| Fast Breaks | 5 | 2 |
| Bench | 2 | 0 |

| Period by Period Scoring | | | | | | | | |
|--------------------------|-----|-----|-----|-----|-----|-----|--|--|
| | 1st | 2nd | 3rd | 4th | OT1 | TOT | | |
| LIF | 19 | 19 | 16 | 15 | 16 | 85 | | |
| СНІ | 16 | 17 | 21 | 15 | 8 | 77 | | |



Official Basketball Shot Chart - Final Lift for Life Academy at Chillicothe

03/13/24 Mzzou Arena, Columbia MO MSHSAA Show-Me Showdown - Class 4 Girls Semi 2

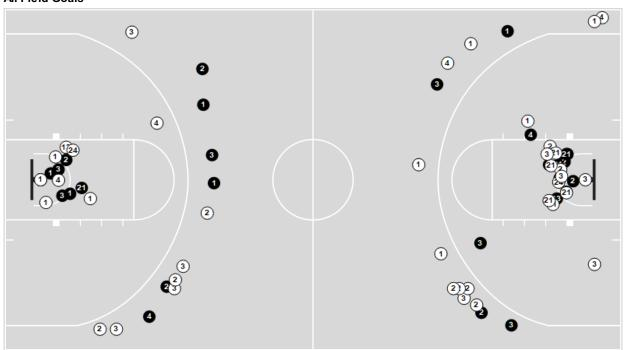
Officials: Brandon Harris, Robert Thiel, Paul Fitzwater

Game Time: 8:00 AM

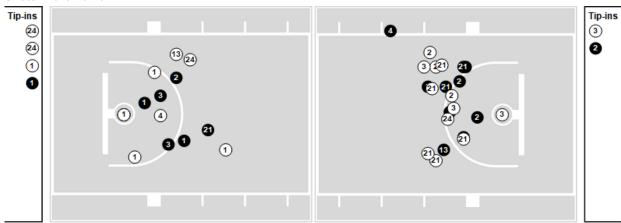
Game Duration: 1:37

Players => All; FG Types => All; Results => All; **Lift for Life Academy**

All Field Goals



Shots in the Paint



N Missed

Made

| Lift for Life Academy | M/A | % |
|-----------------------|-------|----|
| Field Goals | 29/71 | 41 |
| 2 Points | 19/43 | 44 |
| 3 Points | 10/28 | 36 |
| Free Throws | 17/26 | 65 |

| Lift for Life Academy | M/A | % |
|-----------------------|------------|----|
| Points in the Paint | 34 (17/38) | 45 |
| Fast Break Points | 14 (9/13) | 69 |
| Second Chance Points | 17 (12/25) | 48 |
| Effective FG% | 48 | |

N - Player Number



Official Basketball Shot Chart - Final **Lift for Life Academy at Chillicothe**

03/13/24 Mzzou Arena, Columbia MO MSHSAA Show-Me Showdown - Class 4 Girls Semi 2

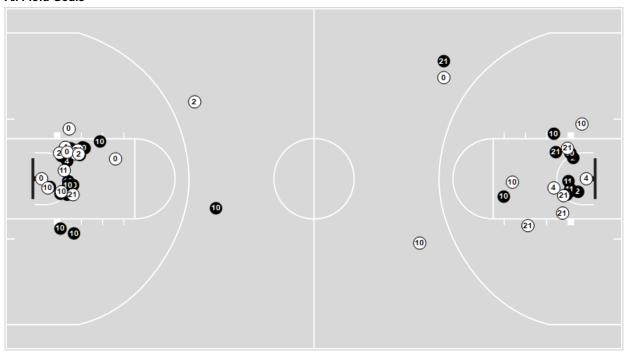
Officials: Brandon Harris, Robert Thiel, Paul Fitzwater

Game Time: 8:00 AM

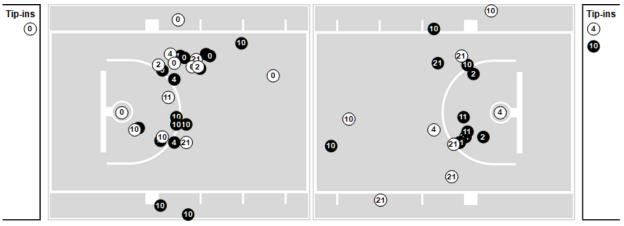
Game Duration: 1:37

Players => All ; FG Types => All ; Results => All ; Chillicothe

All Field Goals



Shots in the Paint



| Made | N Missed | N - Player Number |
|------|----------|-------------------|
|------|----------|-------------------|

| Chillicothe | M/A | % |
|-------------|-------|----|
| Field Goals | 30/54 | 56 |
| 2 Points | 28/49 | 57 |
| 3 Points | 2/5 | 40 |
| Free Throws | 15/20 | 75 |

| Chillicothe | M/A | % |
|----------------------|------------|-----|
| Points in the Paint | 50 (25/43) | 58 |
| Fast Break Points | 6 (5/5) | 100 |
| Second Chance Points | 6 (3/7) | 43 |
| Effective FG% | 57 | |